



BayesO

BayesO Documentation

Release 0.5.4 alpha

Jungtaek Kim and Seungjin Choi

Oct 08, 2023

CONTENTS

1	About BayesO	3
2	About Bayesian Optimization	7
3	Installing BayesO	9
4	Building Gaussian Process Regression	11
5	Optimizing Sampled Function via Thompson Sampling	21
6	Optimizing Branin Function	25
7	Constructing xgboost Classifier with Hyperparameter Optimization	29
8	bayeso	33
9	bayeso.bo	41
10	bayeso.gp	51
11	bayeso.tp	57
12	bayeso.trees	61
13	bayeso.utils	67
14	bayeso.wrappers	85
	Python Module Index	93
	Index	95



BayesO (pronounced “bayes-o”) is a simple, but essential Bayesian optimization package, written in Python. This project is licensed under [the MIT license](#).

This documentation describes the details of implementation, getting started guides, some examples with BayesO, and Python API specifications. The code can be found in [our GitHub repository](#).

ABOUT BAYESO

Simple, but essential Bayesian optimization package. It is designed to run advanced Bayesian optimization with implementation-specific and application-specific modifications as well as to run Bayesian optimization in various applications simply. This package contains the codes for Gaussian process regression and Gaussian process-based Bayesian optimization. Some famous benchmark and custom benchmark functions for Bayesian optimization are included in [bayeso-benchmarks](#), which can be used to test the Bayesian optimization strategy. If you are interested in this package, please refer to that repository.

1.1 Supported Python Version

We test our package in the following versions.

- Python 3.7
- Python 3.8
- Python 3.9
- Python 3.10
- Python 3.11

1.2 Examples

We provide a list of examples.

```
examples/
├── 01_basics
│   ├── example_basics_bo.py: a basic example of Bayesian optimization
│   └── example_basics_gp.py: a basic example of Gaussian processes
├── 02_surrogates
│   ├── example_generic_trees.py: an example of modeling generic trees
│   ├── example_gp_mml_comparisons.py: an example of Gaussian processes with different
│   │   ↪ optimization methods for marginal likelihood maximization
│   ├── example_gp_mml_kernels.py: an example of Gaussian processes with different
│   │   ↪ kernels
│   ├── example_gp_mml_many_points.py: an example of Gaussian processes with many data
│   │   ↪ points
│   ├── example_gp_mml_y_scales.py: an example of Gaussian processes with different
│   │   ↪ scales of function evaluations
│   └── example_gp_priors.py: an example of Gaussian processes with different prior
```

(continues on next page)

(continued from previous page)

```

→ functions
|   |— example_random_forest.py: an example of modeling random forests
|   |— example_tp_mml_kernels.py: an example of Student-t processes with different
→ kernels
|— 03_bo
|   |— example_bo_aei.py: an example of Bayesian optimization with augmented expected
→ improvement
|   |— example_bo_ei.py: an example of Bayesian optimization with expected improvement
|   |— example_bo_pi.py: an example of Bayesian optimization with the probability of
→ improvement
|   |— example_bo_pure_exploit.py: an example of Bayesian optimization with pure
→ exploitation
|   |— example_bo_pure_explore.py: an example of Bayesian optimization with pure
→ exploration
|   |— example_bo_ucb.py: an example of Bayesian optimization with Gaussain process
→ upper confidence bound
|— 04_bo_with_surrogates
|   |— example_bo_w_gp.py: an example of Bayesian optimization with Gaussian process
→ surrogates
|   |— example_bo_w_tp.py: an example of Bayesian optimization with Student-t process
→ surrogates
|— 05_benchmarks
|   |— example_benchmarks_ackley_bo_ei.py: an example of Bayesian optimization for the
→ Ackley function
|   |— example_benchmarks_bohachevsky_bo_ei.py: an example of Bayesian optimization for
→ the Bohachevsky function
|   |— example_benchmarks_branin_bo_ei.py: an example of Bayesian optimization for the
→ Branin function
|   |— example_benchmarks_branin_gp.py: an example of Gaussian processes for the Branin
→ function
|   |— example_benchmarks_branin_ts.py: an example of Thompson sampling for the Branin
→ function
|   |— example_benchmarks_hartmann6d_bo_ei.py: an example of Bayesian optimization for
→ the Hartmann 6D function
|— 06_hpo
|   |— example_hpo_ridge_regression_ei.py: an example of hyperparameter optimization
→ for ridge regression
|   |— example_hpo_xgboost_ei.py: an example of hyperparameter optimization for XGBoost
|— 07_wandb
|   |— script_wandb_branin.sh: a script for optimizing the Branin function with WandB
|   |— wandb_branin.py: an example for optimizing the Branin function with WandB
|— 99_notebooks
|   |— example_bo_branin.ipynb: a notebook of Bayesian optimization for the Branin
→ function
|   |— example_gp.ipynb: a notebook of Gaussian processes
|   |— example_hpo_xgboost.ipynb: a notebook of hyperparameter optimization for XGBoost
|   |— example_tp.ipynb: a notebook of Student-t processes
|   |— example_ts_gp_prior.ipynb: a notebook of Thompson sampling

```


1.3 Tests

We provide a list of tests.

```
tests/
├── common
│   ├── test_acquisition.py: tests for acquisition.py
│   ├── test_bo_bo_w_gp.py: tests for bo_w_gp.py
│   ├── test_bo_bo_w_tp.py: tests for bo_w_tp.py
│   ├── test_bo_bo_w_trees.py: tests for bo_w_trees.py
│   ├── test_bo.py: tests for the bo subpackage
│   ├── test_covariance.py: tests for covariance.py
│   ├── test_gp_gp.py: tests for gp.py
│   ├── test_gp_kernel.py: tests for gp_kernel.py
│   ├── test_gp_likelihood.py: tests for gp_likelihood.py
│   ├── test_import.py: tests for importing BayesO
│   ├── test_thompson_sampling.py: tests for thompson_sampling.py
│   ├── test_tp_kernel.py: tests for tp_kernel.py
│   ├── test_tp_likelihood.py: tests for tp_likelihood.py
│   ├── test_tp_tp.py: tests for tp.py
│   ├── test_trees.py: tests for the trees subpackage
│   ├── test_trees_trees_common.py: tests for trees_common.py
│   ├── test_trees_trees_generic_trees.py: tests for trees_generic_trees.py
│   ├── test_trees_trees_random_forest.py: tests for trees_random_forest.py
│   ├── test_utils_bo.py: tests for utils_bo.py
│   ├── test_utils_common.py: tests for utils_common.py
│   ├── test_utils_covariance.py: tests for utils_covariance.py
│   ├── test_utils_gp.py: tests for utils_gp.py
│   ├── test_utils_logger.py: tests for utils_logger.py
│   ├── test_utils_plotting.py: tests for utils_plotting.py
│   ├── test_version.py: tests for checking the version of BayesO
│   ├── test_wrappers_bo_class.py: tests for wrappers_bo_class.py
│   ├── test_wrappers_bo_function.py: tests for wrappers_bo_function.py
│   └── test_wrappers.py: tests for the wrappers subpackage
├── integration_test.py: end-to-end tests for BayesO
└── time
    ├── test_time_bo_load.py: time tests for loading the BO class
    ├── test_time_bo_optimize.py: time tests for running Bayesian optimization
    ├── test_time_covariance.py: time tests for calculating covariance functions
    └── test_time_random_forest.py: time tests for modeling random forests
```

1.4 Related Package for Benchmark Functions

The related package **bayeso-benchmarks**, which contains some famous benchmark functions and custom benchmark functions is hosted in [this repository](#). It can be used to test a Bayesian optimization strategy.

The details of benchmark functions implemented in **bayeso-benchmarks** are described in [these notes](#).

1.5 Citation

```
@misc{KimJ2017bayeso,  
  author={Kim, Jungtaek and Choi, Seungjin},  
  title={{BayesO}: A {Bayesian} optimization framework in {Python}},  
  howpublished={\url{https://bayeso.org}},  
  year={2017}  
}
```

1.6 License

MIT License

ABOUT BAYESIAN OPTIMIZATION

Bayesian optimization is a *global optimization* strategy for *black-box* and *expensive-to-evaluate* functions. Generic Bayesian optimization follows these steps:

1. Build a *surrogate function* \hat{f} with historical inputs \mathbf{X} and their observations \mathbf{y} , which is defined with mean and variance functions.

$$\hat{f}(\mathbf{x} \mid \mathbf{X}, \mathbf{y}) = \mathcal{N}(\mu(\mathbf{x} \mid \mathbf{X}, \mathbf{y}), \sigma^2(\mathbf{x} \mid \mathbf{X}, \mathbf{y}))$$

2. Compute and maximize an *acquisition function* a , defined by the outputs of surrogate function, i.e., $\mu(\mathbf{x} \mid \mathbf{X}, \mathbf{y})$ and $\sigma^2(\mathbf{x} \mid \mathbf{X}, \mathbf{y})$.

$$\mathbf{x}^* = \arg \max a(\mathbf{x} \mid \mu(\mathbf{x} \mid \mathbf{X}, \mathbf{y}), \sigma^2(\mathbf{x} \mid \mathbf{X}, \mathbf{y}))$$

3. Observe the *maximizer* of acquisition function from a true objective function f where a random observation noise ϵ exists.

$$y = f(\mathbf{x}^*) + \epsilon$$

4. Update historical inputs \mathbf{X} and their observations \mathbf{y} accumulating the maximizer \mathbf{x}^* and its observation y .

This project helps us to execute this Bayesian optimization procedure. In particular, several surrogate functions such as Gaussian process regression and Student- t process regression and various acquisition functions such as probability of improvement, expected improvement, and Gaussian process upper confidence bound are included in this project.

INSTALLING BAYESO

We recommend installing it with **virtualenv**. You can choose one of three installation options.

3.1 Installing from PyPI

It is for user installation. To install the released version from PyPI repository, command it.

```
$ pip install bayeso
```

3.2 Compiling from Source

It is for developer installation. To install **bayeso** from source code, command

```
$ pip install .
```

in the **bayeso** root.

3.3 Compiling from Source (Editable)

It is for editable development mode. To use editable development mode, command

```
$ pip install -r requirements.txt  
$ python setup.py develop
```

in the **bayeso** root.

3.4 Uninstalling

If you would like to uninstall **bayeso**, command it.

```
$ pip uninstall bayeso
```

3.5 Required Packages

Mandatory packages are included in **requirements.txt**. The following **requirements** files include the package list, the purpose of which is described as follows.

- **requirements-optional.txt**: It is an optional package list, but it needs to be installed to execute some features of **bayeso**.
- **requirements-dev.txt**: It is for developing the **bayeso** package.
- **requirements-examples.txt**: It needs to be installed to execute the examples included in the **bayeso** repository.

BUILDING GAUSSIAN PROCESS REGRESSION

This example is for building Gaussian process regression models. In this example, we cover three scenarios: Gaussian process with fixed hyperparameters, Gaussian process with learned hyperparameters, and Gaussian process with particular priors.

First of all, import the package we need and **bayeso**.

```
import numpy as np

from bayeso import covariance
from bayeso.gp import gp
from bayeso.utils import utils_covariance
from bayeso.utils import utils_plotting
```

Declare some parameters to control this example. *use_tex* is a flag for using a LaTeX style, *num_test* is the number of test data points, and *str_cov* is a kernel choice.

```
use_tex = False
num_test = 200
str_cov = 'matern52'
```

Make a simple synthetic dataset, which is produced with a cosine function. The underlying true function is $\cos(x) + 10$.

```
X_train = np.array([
    [-3.0],
    [-2.0],
    [-1.0],
    [2.0],
    [1.2],
    [1.1],
])
Y_train = np.cos(X_train) + 10.0
X_test = np.linspace(-3, 3, num_test)
X_test = X_test.reshape((num_test, 1))
Y_test = np.cos(X_test) + 10.0
```

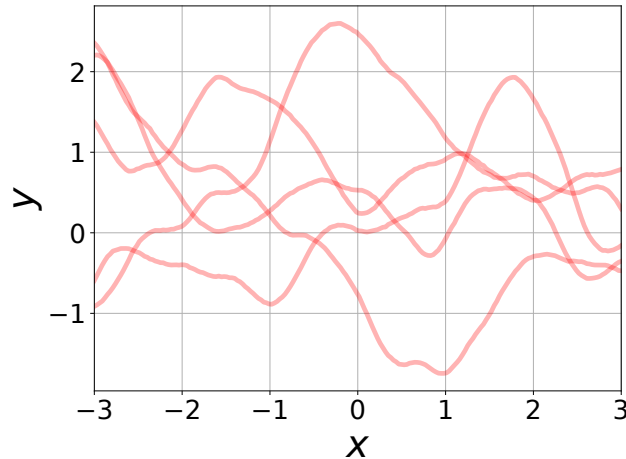
Sample functions from a prior distribution, which is zero mean. As shown in the figure below, *num_samples* smooth functions are sampled.

```
mu = np.zeros(num_test)
hyps = utils_covariance.get_hyps(str_cov, 1)
Sigma = covariance.cov_main(str_cov, X_test, X_test, hyps, True)
```

(continues on next page)

(continued from previous page)

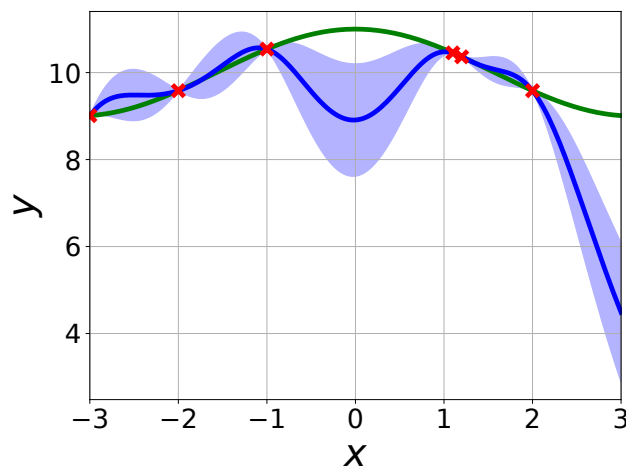
```
Ys = gp.sample_functions(mu, Sigma, num_samples=5)
utils_plotting.plot_gp_via_sample(X_test, Ys, use_tex=use_tex,
                                  str_x_axis='$x$', str_y_axis='$y$')
```

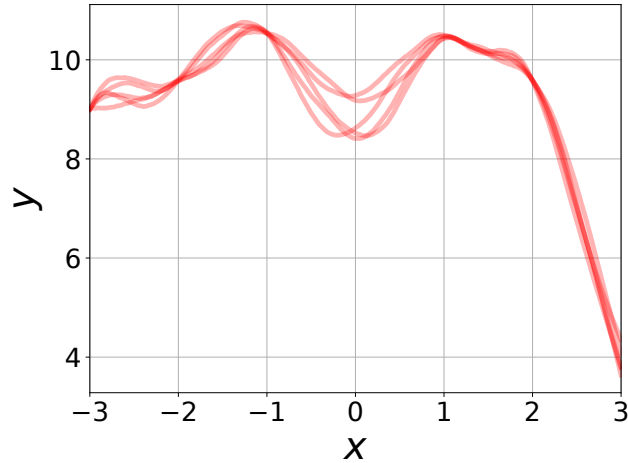


Build a Gaussian process regression model with fixed hyperparameters. Fixed hyperparameters are brought through *get_hyps*. *mu*, *sigma*, and *Sigma* are mean estimates, standard deviation estimates, and covariance estimates, respectively. In addition, *num_samples* functions are sampled using *mu* and *Sigma*. Then, plot the result.

```
hyps = utils_covariance.get_hyps(str_cov, 1)
mu, sigma, Sigma = gp.predict_with_hyps(X_train, Y_train, X_test, hyps, str_cov=str_cov)
utils_plotting.plot_gp_via_distribution(
    X_train, Y_train, X_test, mu, sigma,
    Y_test=Y_test, use_tex=use_tex,
    str_x_axis='$x$', str_y_axis='$y$'
)

Ys = gp.sample_functions(mu.flatten(), Sigma, num_samples=5)
utils_plotting.plot_gp_via_sample(X_test, Ys, use_tex=use_tex,
                                  str_x_axis='$x$', str_y_axis='$y$')
```

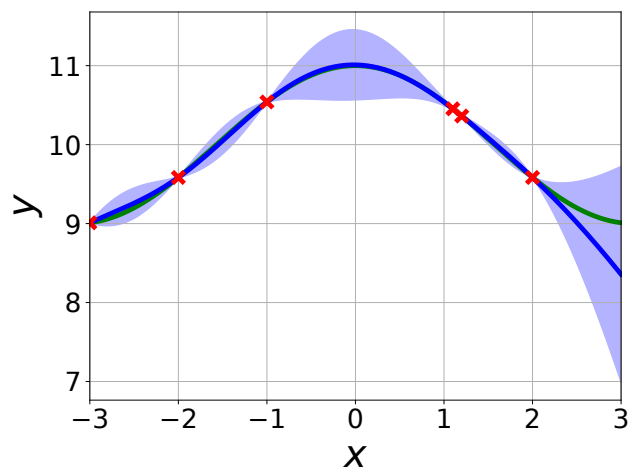


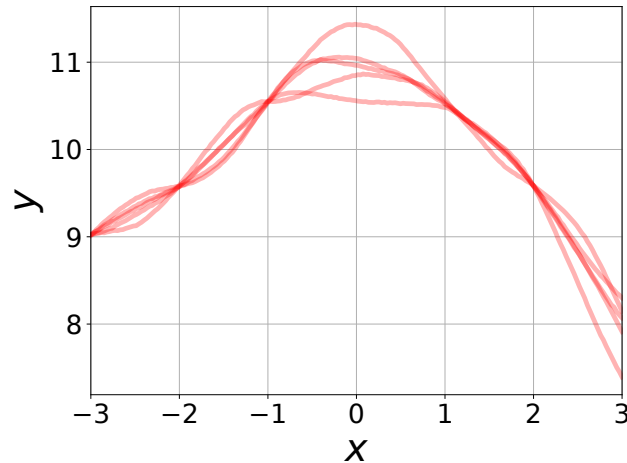


Build a Gaussian process regression model with the hyperparameters optimized by marginal likelihood maximization, and plot the result. Similar to the aforementioned case, *num_samples* functions are sampled from the distributions with *mu* and *Sigma*.

```
mu, sigma, Sigma = gp.predict_with_optimized_hyps(X_train, Y_train, X_test, str_cov=str_
    cov)
utils_plotting.plot_gp_via_distribution(
    X_train, Y_train, X_test, mu, sigma,
    Y_test=Y_test, use_tex=use_tex,
    str_x_axis='$x$', str_y_axis='$y$'
)

Ys = gp.sample_functions(mu.flatten(), Sigma, num_samples=5)
utils_plotting.plot_gp_via_sample(X_test, Ys, use_tex=use_tex,
    str_x_axis='$x$', str_y_axis='$y$')
```





Declare some functions that would be employed as prior functions. *cosine* is a prior function with a cosine function. *linear_down* is a prior function with a decreasing function. *linear_up* is a prior function with an increasing function.

```
def cosine(X):
    return np.cos(X)

def linear_down(X):
    list_up = []
    for elem_X in X:
        list_up.append([-0.5 * np.sum(elem_X)])
    return np.array(list_up)

def linear_up(X):
    list_up = []
    for elem_X in X:
        list_up.append([0.5 * np.sum(elem_X)])
    return np.array(list_up)
```

Make an another synthetic dataset using a cosine function. The true function is $\cos(x) + 2$.

```
X_train = np.array([
    [-3.0],
    [-2.0],
    [-1.0],
])
Y_train = np.cos(X_train) + 2.0
X_test = np.linspace(-3, 6, num_test)
X_test = X_test.reshape((num_test, 1))
Y_test = np.cos(X_test) + 2.0
```

Build Gaussian process regression models with the prior functions we declare above and the hyperparameters optimized by marginal likelihood maximization, and plot the result. Also, *num_samples* functions are sampled from the distributions defined with *mu* and *Sigma*.

```
prior_mu = cosine
mu, sigma, Sigma = gp.predict_with_optimized_hyps(X_train, Y_train, X_test,
                                                  str_cov=str_cov, prior_mu=prior_mu)
utils_plotting.plot_gp_via_distribution(
```

(continues on next page)

(continued from previous page)

```
X_train, Y_train, X_test, mu, sigma,
Y_test=Y_test, use_tex=use_tex,
str_x_axis='$x$', str_y_axis='$y$'
)

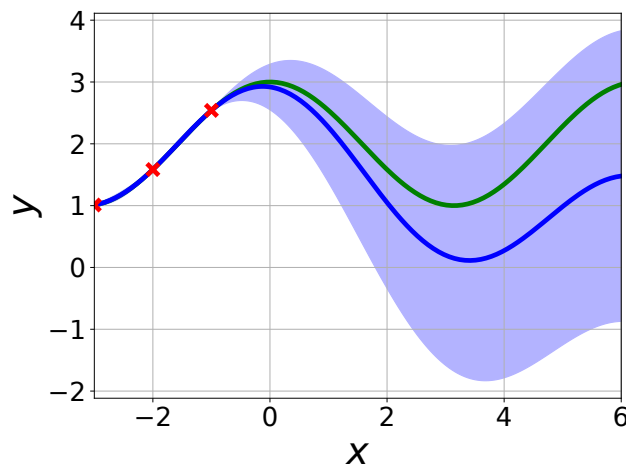
Ys = gp.sample_functions(mu.flatten(), Sigma, num_samples=5)
utils_plotting.plot_gp_via_sample(X_test, Ys, use_tex=use_tex,
                                str_x_axis='$x$', str_y_axis='$y$')

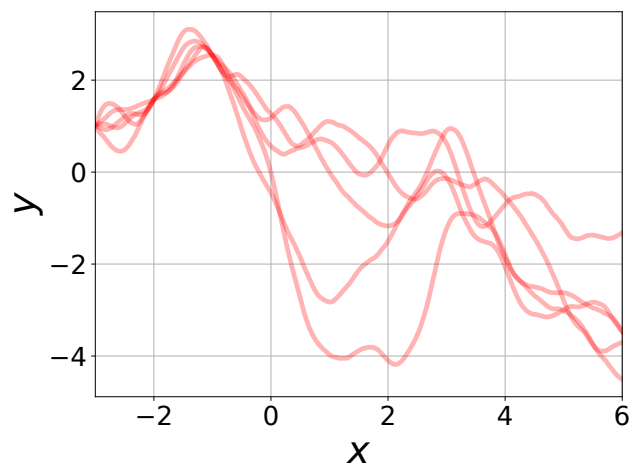
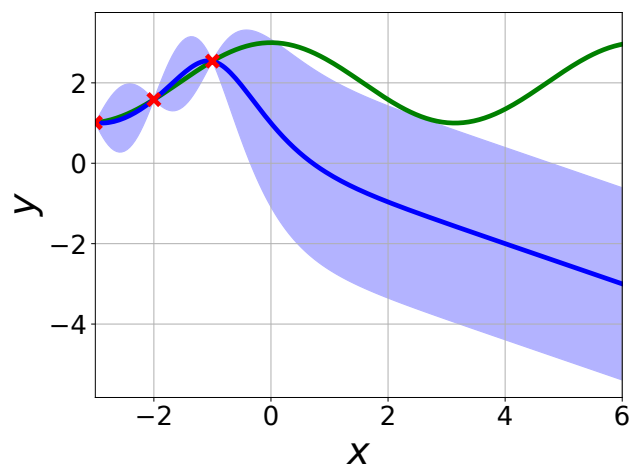
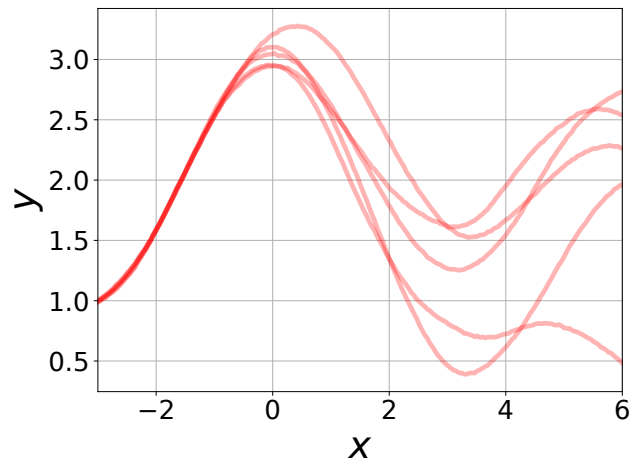
prior_mu = linear_down
mu, sigma, Sigma = gp.predict_with_optimized_hyps(X_train, Y_train, X_test,
                                                  str_cov=str_cov, prior_mu=prior_mu)
utils_plotting.plot_gp_via_distribution(
    X_train, Y_train, X_test, mu, sigma,
    Y_test=Y_test, use_tex=use_tex,
    str_x_axis='$x$', str_y_axis='$y$'
)

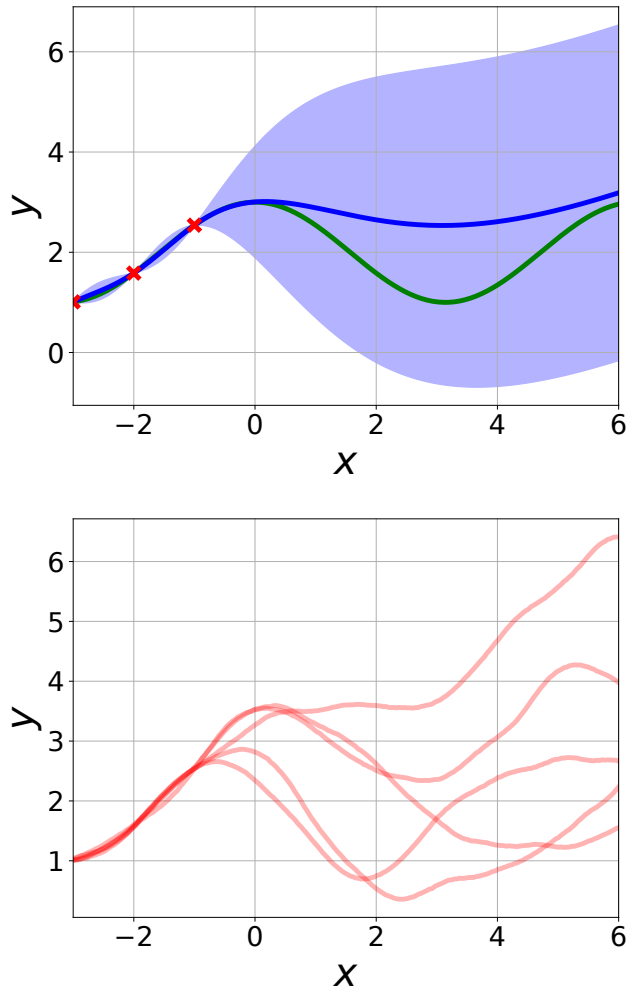
Ys = gp.sample_functions(mu.flatten(), Sigma, num_samples=5)
utils_plotting.plot_gp_via_sample(X_test, Ys, use_tex=use_tex,
                                str_x_axis='$x$', str_y_axis='$y$')

prior_mu = linear_up
mu, sigma, Sigma = gp.predict_with_optimized_hyps(X_train, Y_train, X_test,
                                                  str_cov=str_cov, prior_mu=prior_mu)
utils_plotting.plot_gp_via_distribution(
    X_train, Y_train, X_test, mu, sigma,
    Y_test=Y_test, use_tex=use_tex,
    str_x_axis='$x$', str_y_axis='$y$'
)

Ys = gp.sample_functions(mu.flatten(), Sigma, num_samples=5)
utils_plotting.plot_gp_via_sample(X_test, Ys, use_tex=use_tex,
                                str_x_axis='$x$', str_y_axis='$y$')
```







Full code:

```
import numpy as np

from bayeso import covariance
from bayeso.gp import gp
from bayeso.utils import utils_covariance
from bayeso.utils import utils_plotting

use_tex = False
num_test = 200
str_cov = 'matern52'

X_train = np.array([
    [-3.0],
    [-2.0],
    [-1.0],
    [2.0],
    [1.2],
    [1.1],
])
```

(continues on next page)

(continued from previous page)

```

Y_train = np.cos(X_train) + 10.0
X_test = np.linspace(-3, 3, num_test)
X_test = X_test.reshape((num_test, 1))
Y_test = np.cos(X_test) + 10.0

mu = np.zeros(num_test)
hyps = utils_covariance.get_hyps(str_cov, 1)
Sigma = covariance.cov_main(str_cov, X_test, X_test, hyps, True)

Ys = gp.sample_functions(mu, Sigma, num_samples=5)
utils_plotting.plot_gp_via_sample(X_test, Ys, use_tex=use_tex,
                                   str_x_axis='$x$', str_y_axis='$y$')

hyps = utils_covariance.get_hyps(str_cov, 1)
mu, sigma, Sigma = gp.predict_with_hyps(X_train, Y_train, X_test, hyps, str_cov=str_cov)
utils_plotting.plot_gp_via_distribution(
    X_train, Y_train, X_test, mu, sigma,
    Y_test=Y_test, use_tex=use_tex,
    str_x_axis='$x$', str_y_axis='$y$'
)

Ys = gp.sample_functions(mu.flatten(), Sigma, num_samples=5)
utils_plotting.plot_gp_via_sample(X_test, Ys, use_tex=use_tex,
                                   str_x_axis='$x$', str_y_axis='$y$')

mu, sigma, Sigma = gp.predict_with_optimized_hyps(X_train, Y_train, X_test, str_cov=str_
    cov)
utils_plotting.plot_gp_via_distribution(
    X_train, Y_train, X_test, mu, sigma,
    Y_test=Y_test, use_tex=use_tex,
    str_x_axis='$x$', str_y_axis='$y$'
)

Ys = gp.sample_functions(mu.flatten(), Sigma, num_samples=5)
utils_plotting.plot_gp_via_sample(X_test, Ys, use_tex=use_tex,
                                   str_x_axis='$x$', str_y_axis='$y$')

def cosine(X):
    return np.cos(X)

def linear_down(X):
    list_up = []
    for elem_X in X:
        list_up.append([-0.5 * np.sum(elem_X)])
    return np.array(list_up)

def linear_up(X):
    list_up = []
    for elem_X in X:
        list_up.append([0.5 * np.sum(elem_X)])
    return np.array(list_up)

```

(continues on next page)

(continued from previous page)

```

X_train = np.array([
    [-3.0],
    [-2.0],
    [-1.0],
])
Y_train = np.cos(X_train) + 2.0
X_test = np.linspace(-3, 6, num_test)
X_test = X_test.reshape((num_test, 1))
Y_test = np.cos(X_test) + 2.0

prior_mu = cosine
mu, sigma, Sigma = gp.predict_with_optimized_hyps(X_train, Y_train, X_test,
                                                    str_cov=str_cov, prior_mu=prior_mu)
utils_plotting.plot_gp_via_distribution(
    X_train, Y_train, X_test, mu, sigma,
    Y_test=Y_test, use_tex=use_tex,
    str_x_axis='$x$', str_y_axis='$y$'
)

Ys = gp.sample_functions(mu.flatten(), Sigma, num_samples=5)
utils_plotting.plot_gp_via_sample(X_test, Ys, use_tex=use_tex,
                                   str_x_axis='$x$', str_y_axis='$y$')

prior_mu = linear_down
mu, sigma, Sigma = gp.predict_with_optimized_hyps(X_train, Y_train, X_test,
                                                    str_cov=str_cov, prior_mu=prior_mu)
utils_plotting.plot_gp_via_distribution(
    X_train, Y_train, X_test, mu, sigma,
    Y_test=Y_test, use_tex=use_tex,
    str_x_axis='$x$', str_y_axis='$y$'
)

Ys = gp.sample_functions(mu.flatten(), Sigma, num_samples=5)
utils_plotting.plot_gp_via_sample(X_test, Ys, use_tex=use_tex,
                                   str_x_axis='$x$', str_y_axis='$y$')

prior_mu = linear_up
mu, sigma, Sigma = gp.predict_with_optimized_hyps(X_train, Y_train, X_test,
                                                    str_cov=str_cov, prior_mu=prior_mu)
utils_plotting.plot_gp_via_distribution(
    X_train, Y_train, X_test, mu, sigma,
    Y_test=Y_test, use_tex=use_tex,
    str_x_axis='$x$', str_y_axis='$y$'
)

Ys = gp.sample_functions(mu.flatten(), Sigma, num_samples=5)
utils_plotting.plot_gp_via_sample(X_test, Ys, use_tex=use_tex,
                                   str_x_axis='$x$', str_y_axis='$y$')

```


OPTIMIZING SAMPLED FUNCTION VIA THOMPSON SAMPLING

This example is to optimize a function sampled from a Gaussian process prior via Thompson sampling. First of all, import the packages we need and **bayeso**.

```
import numpy as np

from bayeso import covariance
from bayeso.gp import gp
from bayeso.utils import utils_covariance
from bayeso.utils import utils_plotting
```

Declare some parameters to control this example, including zero-mean prior, and compute a covariance matrix.

```
num_points = 1000
str_cov = 'se'
num_iter = 50
num_ts = 10

list_Y_min = []

X = np.expand_dims(np.linspace(-5, 5, num_points), axis=1)
mu = np.zeros(num_points)
hyps = utils_covariance.get_hyps(str_cov, 1)
Sigma = covariance.cov_main(str_cov, X, X, hyps, True)
```

Optimize a function sampled from a Gaussian process prior. At each iteration, we sample a query point that outputs the minimum value of the function sampled from a Gaussian process posterior.

```
for ind_ts in range(0, num_ts):
    print('TS:', ind_ts + 1, 'round')
    Y = gp.sample_functions(mu, Sigma, num_samples=1)[0]

    ind_init = np.argmin(Y)
    bx_min = X[ind_init]
    y_min = Y[ind_init]

    ind_random = np.random.choice(num_points)

    X_ = np.expand_dims(X[ind_random], axis=0)
    Y_ = np.expand_dims(np.expand_dims(Y[ind_random], axis=0), axis=1)

    for ind_iter in range(0, num_iter):
```

(continues on next page)

(continued from previous page)

```
print(ind_iter + 1, 'iteration')

mu_, sigma_, Sigma_ = gp.predict_with_optimized_hyps(X_, Y_, X, str_cov=str_cov)
ind_ = np.argmin(gp.sample_functions(np.squeeze(mu_, axis=1), Sigma_, num_
↪samples=1)[0])

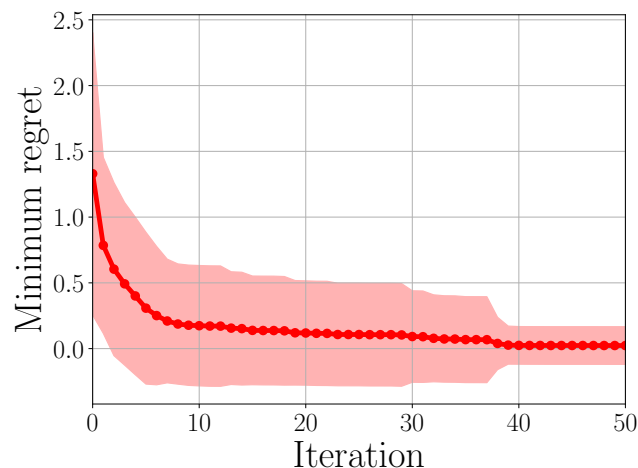
X_ = np.concatenate([X_, [X[ind_]]], axis=0)
Y_ = np.concatenate([Y_, [[Y[ind_]]]], axis=0)

list_Y_min.append(Y_ - y_min)

Ys = np.array(list_Y_min)
Ys = np.squeeze(Ys, axis=2)
print(Ys.shape)
```

Plot the result obtained from the code block above.

```
utils_plotting.plot_minimum_vs_iter(
    np.array([Ys]), ['TS'], 1, True,
    use_tex=True, range_shade=1.0,
    str_x_axis=r'\textrm{Iteration}',
    str_y_axis=r'\textrm{Minimum regret}'
)
```



Full code:

```
import numpy as np

from bayeso import covariance
from bayeso.gp import gp
from bayeso.utils import utils_covariance
from bayeso.utils import utils_plotting

num_points = 1000
str_cov = 'se'
num_iter = 50
num_ts = 10
```

(continues on next page)

(continued from previous page)

```

list_Y_min = []

X = np.expand_dims(np.linspace(-5, 5, num_points), axis=1)
mu = np.zeros(num_points)
hyps = utils_covariance.get_hyps(str_cov, 1)
Sigma = covariance.cov_main(str_cov, X, X, hyps, True)

for ind_ts in range(0, num_ts):
    print('TS:', ind_ts + 1, 'round')
    Y = gp.sample_functions(mu, Sigma, num_samples=1)[0]

    ind_init = np.argmin(Y)
    bx_min = X[ind_init]
    y_min = Y[ind_init]

    ind_random = np.random.choice(num_points)

    X_ = np.expand_dims(X[ind_random], axis=0)
    Y_ = np.expand_dims(np.expand_dims(Y[ind_random], axis=0), axis=1)

    for ind_iter in range(0, num_iter):
        print(ind_iter + 1, 'iteration')

        mu_, sigma_, Sigma_ = gp.predict_with_optimized_hyps(X_, Y_, X, str_cov=str_cov)
        ind_ = np.argmin(gp.sample_functions(np.squeeze(mu_, axis=1), Sigma_, num_
↪samples=1)[0])

        X_ = np.concatenate([X_, [X[ind_] ]], axis=0)
        Y_ = np.concatenate([Y_, [[Y[ind_] ]]], axis=0)

    list_Y_min.append(Y_ - y_min)

Ys = np.array(list_Y_min)
Ys = np.squeeze(Ys, axis=2)
print(Ys.shape)

utils_plotting.plot_minimum_vs_iter(
    np.array([Ys]), ['TS'], 1, True,
    use_tex=True, range_shade=1.0,
    str_x_axis=r'\textrm{Iteration}',
    str_y_axis=r'\textrm{Minimum regret}'
)

```


OPTIMIZING BRANIN FUNCTION

This example is for optimizing Branin function. It needs to install **bayeso-benchmarks**, which is included in **requirements-optional.txt**. First, import some packages we need.

```
import numpy as np

from bayeso import bo
from bayeso_benchmarks.two_dim_branin import Branin
from bayeso.wrappers import wrappers_bo_function
from bayeso.utils import utils_plotting
```

Then, declare Branin function we will optimize and a search space for the function.

```
obj_fun = Branin()
bounds = obj_fun.get_bounds()

def fun_target(X):
    return obj_fun.output(X)
```

We optimize the objective function with 10 Bayesian optimization rounds and 50 iterations per round with 3 initial random evaluations.

```
str_fun = 'branin'

num_bo = 10
num_iter = 50
num_init = 3
```

With BO class in *bayeso.bo*, optimize the objective function.

```
model_bo = bo.BO(bounds, debug=False)
list_Y = []
list_time = []

for ind_bo in range(0, num_bo):
    print('BO Round', ind_bo + 1)
    X_final, Y_final, time_final, _, _ = wrappers_bo_function.run_single_round(
        model_bo, fun_target, num_init, num_iter,
        str_initial_method_bo='uniform', str_sampling_method_ao='uniform', num_samples_
        ↪ ao=100,
        seed=42 * ind_bo
    )
```

(continues on next page)

(continued from previous page)

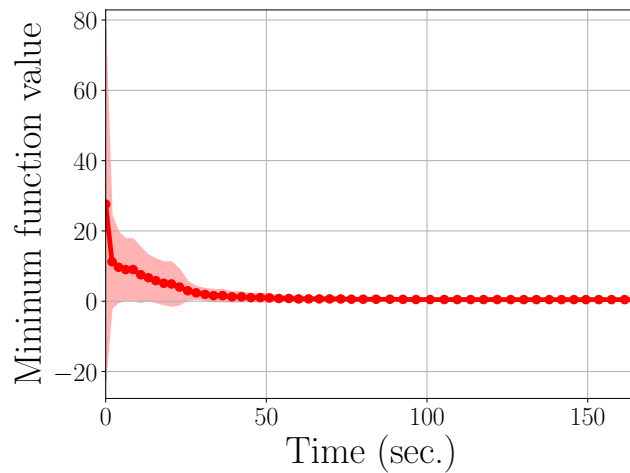
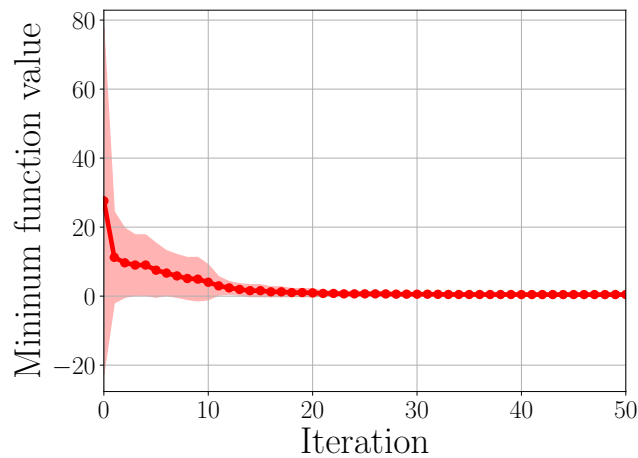
```
list_Y.append(Y_final)
list_time.append(time_final)

arr_Y = np.array(list_Y)
arr_time = np.array(list_time)

arr_Y = np.expand_dims(np.squeeze(arr_Y), axis=0)
arr_time = np.expand_dims(arr_time, axis=0)
```

Plot the results in terms of the number of iterations and time.

```
utils_plotting.plot_minimum_vs_iter(arr_Y, [str_fun], num_init, True,
    use_tex=True,
    str_x_axis=r'\textrm{Iteration}',
    str_y_axis=r'\textrm{Minimum function value}')
utils_plotting.plot_minimum_vs_time(arr_time, arr_Y, [str_fun], num_init, True,
    use_tex=True,
    str_x_axis=r'\textrm{Time (sec.)}',
    str_y_axis=r'\textrm{Minimum function value}')
```



Full code:

```

import numpy as np

from bayeso import bo
from bayeso_benchmarks.two_dim_branin import Branin
from bayeso.wrappers import wrappers_bo_function
from bayeso.utils import utils_plotting

obj_fun = Branin()
bounds = obj_fun.get_bounds()

def fun_target(X):
    return obj_fun.output(X)

str_fun = 'branin'

num_bo = 10
num_iter = 50
num_init = 3

model_bo = bo.BO(bounds, debug=False)
list_Y = []
list_time = []

for ind_bo in range(0, num_bo):
    print('BO Round', ind_bo + 1)
    X_final, Y_final, time_final, _, _ = wrappers_bo_function.run_single_round(
        model_bo, fun_target, num_init, num_iter,
        str_initial_method_bo='uniform', str_sampling_method_ao='uniform', num_samples_
↪ao=100,
        seed=42 * ind_bo
    )
    list_Y.append(Y_final)
    list_time.append(time_final)

arr_Y = np.array(list_Y)
arr_time = np.array(list_time)

arr_Y = np.expand_dims(np.squeeze(arr_Y), axis=0)
arr_time = np.expand_dims(arr_time, axis=0)

utils_plotting.plot_minimum_vs_iter(arr_Y, [str_fun], num_init, True,
    use_tex=True,
    str_x_axis=r'\textrm{Iteration}',
    str_y_axis=r'\textrm{Minimum function value}')
utils_plotting.plot_minimum_vs_time(arr_time, arr_Y, [str_fun], num_init, True,
    use_tex=True,
    str_x_axis=r'\textrm{Time (sec.)}',
    str_y_axis=r'\textrm{Minimum function value}')

```


CONSTRUCTING XGBOOST CLASSIFIER WITH HYPERPARAMETER OPTIMIZATION

This example is for optimizing hyperparameters for **xgboost** classifier. In this example, we optimize *max_depth* and *n_estimators* for *xgboost.XGBClassifier*. It needs to install **xgboost**, which is included in **requirements-examples.txt**. First, import some packages we need.

```
import numpy as np
import xgboost as xgb
import sklearn.datasets
import sklearn.metrics
import sklearn.model_selection

from bayeso import bo
from bayeso.wrappers import wrappers_bo_function
from bayeso.utils import utils_plotting
```

Get handwritten digits dataset, which contains digit images of 0 to 9, and split the dataset to training and test datasets.

```
digits = sklearn.datasets.load_digits()
data_digits = digits.images
data_digits = np.reshape(data_digits,
    (data_digits.shape[0], data_digits.shape[1] * data_digits.shape[2]))
labels_digits = digits.target

data_train, data_test, labels_train, labels_test = sklearn.model_selection.train_test_
    ↪split(
    data_digits, labels_digits, test_size=0.3, stratify=labels_digits)
```

Declare an objective function we would like to optimize. This function trains *xgboost.XGBClassifier* with the training dataset and given hyperparameter vector *bx* and returns (1 - accuracy), which computed by the test dataset.

```
def fun_target(bx):
    model_xgb = xgb.XGBClassifier(
        max_depth=int(bx[0]),
        n_estimators=int(bx[1])
    )
    model_xgb.fit(data_train, labels_train)
    preds_test = model_xgb.predict(data_test)
    return 1.0 - sklearn.metrics.accuracy_score(labels_test, preds_test)
```

We optimize the objective function with our *bayeso.bo.BO* for 50 iterations. 5 initial points would be given and 10 rounds would be run.

```
str_fun = 'xgboost'

# (max_depth, n_estimators)
bounds = np.array([[1, 10], [100, 500]])
num_bo = 10
num_iter = 50
num_init = 5
```

Optimize the objective function, after declaring the *bayeso.bo.BO* object.

```
model_bo = bo.BO(bounds, debug=False)

list_Y = []
list_time = []

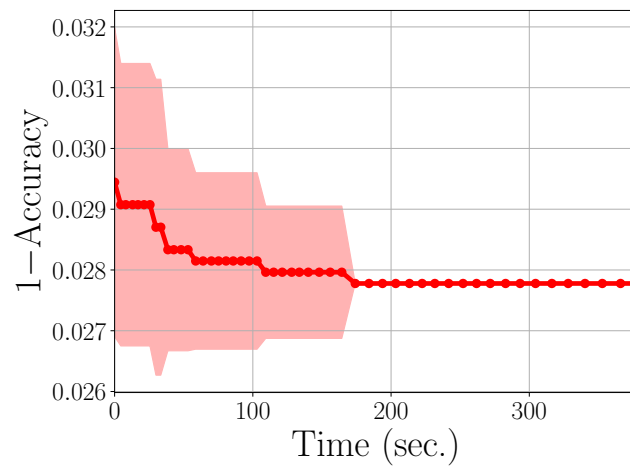
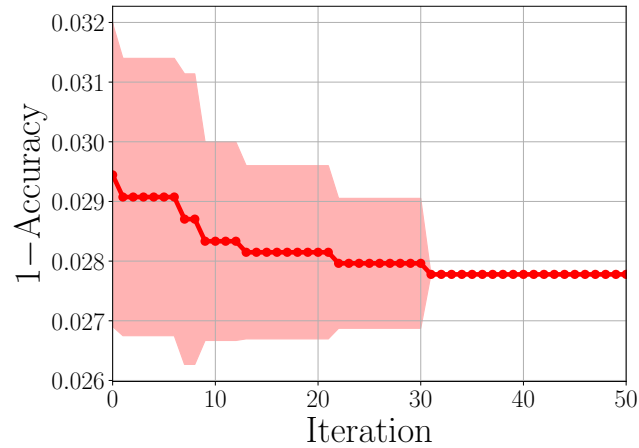
for ind_bo in range(0, num_bo):
    print('BO Round', ind_bo + 1)
    X_final, Y_final, time_final, _, _ = wrappers_bo_function.run_single_round(
        model_bo, fun_target, num_init, num_iter,
        str_initial_method_bo='uniform', str_sampling_method_ao='uniform',
        num_samples_ao=100, seed=42 * ind_bo)
    list_Y.append(Y_final)
    list_time.append(time_final)

arr_Y = np.array(list_Y)
arr_time = np.array(list_time)

arr_Y = np.expand_dims(np.squeeze(arr_Y), axis=0)
arr_time = np.expand_dims(arr_time, axis=0)
```

Plot the results in terms of the number of iterations and time.

```
utils_plotting.plot_minimum_vs_iter(arr_Y, [str_fun], num_init, True,
    use_tex=True,
    str_x_axis=r'\textrm{Iteration}',
    str_y_axis=r'$1 - \textrm{Accuracy}$')
utils_plotting.plot_minimum_vs_time(arr_time, arr_Y, [str_fun], num_init, True,
    use_tex=True,
    str_x_axis=r'\textrm{Time (sec.)}',
    str_y_axis=r'$1 - \textrm{Accuracy}$')
```



Full code:

```
import numpy as np
import xgboost as xgb
import sklearn.datasets
import sklearn.metrics
import sklearn.model_selection

from bayeso import bo
from bayeso.wrappers import wrappers_bo_function
from bayeso.utils import utils_plotting

digits = sklearn.datasets.load_digits()
data_digits = digits.images
data_digits = np.reshape(data_digits,
    (data_digits.shape[0], data_digits.shape[1] * data_digits.shape[2]))
labels_digits = digits.target

data_train, data_test, labels_train, labels_test = sklearn.model_selection.train_test_
    split(
        data_digits, labels_digits, test_size=0.3, stratify=labels_digits)

def fun_target(bx):
```

(continues on next page)

(continued from previous page)

```

model_xgb = xgb.XGBClassifier(
    max_depth=int(bx[0]),
    n_estimators=int(bx[1])
)
model_xgb.fit(data_train, labels_train)
preds_test = model_xgb.predict(data_test)
return 1.0 - sklearn.metrics.accuracy_score(labels_test, preds_test)

str_fun = 'xgboost'

# (max_depth, n_estimators)
bounds = np.array([[1, 10], [100, 500]])
num_bo = 10
num_iter = 50
num_init = 5

model_bo = bo.BO(bounds, debug=False)

list_Y = []
list_time = []

for ind_bo in range(0, num_bo):
    print('BO Round', ind_bo + 1)
    X_final, Y_final, time_final, _, _ = wrappers_bo_function.run_single_round(
        model_bo, fun_target, num_init, num_iter,
        str_initial_method_bo='uniform', str_sampling_method_ao='uniform',
        num_samples_ao=100, seed=42 * ind_bo)
    list_Y.append(Y_final)
    list_time.append(time_final)

arr_Y = np.array(list_Y)
arr_time = np.array(list_time)

arr_Y = np.expand_dims(np.squeeze(arr_Y), axis=0)
arr_time = np.expand_dims(arr_time, axis=0)

utils_plotting.plot_minimum_vs_iter(arr_Y, [str_fun], num_init, True,
    use_tex=True,
    str_x_axis=r'\textrm{Iteration}',
    str_y_axis=r'$1 - \textrm{Accuracy}$')
utils_plotting.plot_minimum_vs_time(arr_time, arr_Y, [str_fun], num_init, True,
    use_tex=True,
    str_x_axis=r'\textrm{Time (sec.)}',
    str_y_axis=r'$1 - \textrm{Accuracy}$')

```

BAYESO

BayesO is a simple, but essential Bayesian optimization package, implemented in Python.

8.1 bayeso.acquisition

It defines acquisition functions, each of which is employed to determine where next to evaluate.

`bayeso.acquisition.aei` (*pred_mean: ndarray, pred_std: ndarray, Y_train: ndarray, noise: float, jitter: float = 1e-05*) → ndarray

It is an augmented expected improvement criterion.

Parameters

- **pred_mean** (*numpy.ndarray*) – posterior predictive mean function over *X_test*. Shape: (1,).
- **pred_std** (*numpy.ndarray*) – posterior predictive standard deviation function over *X_test*. Shape: (1,).
- **Y_train** (*numpy.ndarray*) – outputs of *X_train*. Shape: (n, 1).
- **noise** (*float*) – noise for augmenting exploration.
- **jitter** (*float, optional*) – jitter for *pred_std*.

Returns

acquisition function values. Shape: (1,).

Return type

numpy.ndarray

Raises

AssertionError

`bayeso.acquisition.ei` (*pred_mean: ndarray, pred_std: ndarray, Y_train: ndarray, jitter: float = 1e-05*) → ndarray

It is an expected improvement criterion.

Parameters

- **pred_mean** (*numpy.ndarray*) – posterior predictive mean function over *X_test*. Shape: (1,).
- **pred_std** (*numpy.ndarray*) – posterior predictive standard deviation function over *X_test*. Shape: (1,).
- **Y_train** (*numpy.ndarray*) – outputs of *X_train*. Shape: (n, 1).

- **jitter** (*float, optional*) – jitter for *pred_std*.

Returns

acquisition function values. Shape: (1,).

Return type

numpy.ndarray

Raises

AssertionError

`bayeso.acquisition.pi(pred_mean: ndarray, pred_std: ndarray, Y_train: ndarray, jitter: float = 1e-05) → ndarray`

It is a probability of improvement criterion.

Parameters

- **pred_mean** (*numpy.ndarray*) – posterior predictive mean function over *X_test*. Shape: (1,).
- **pred_std** (*numpy.ndarray*) – posterior predictive standard deviation function over *X_test*. Shape: (1,).
- **Y_train** (*numpy.ndarray*) – outputs of *X_train*. Shape: (n, 1).
- **jitter** (*float, optional*) – jitter for *pred_std*.

Returns

acquisition function values. Shape: (1,).

Return type

numpy.ndarray

Raises

AssertionError

`bayeso.acquisition.pure_exploit(pred_mean: ndarray) → ndarray`

It is a pure exploitation criterion.

Parameters

- **pred_mean** (*numpy.ndarray*) – posterior predictive mean function over *X_test*. Shape: (1,).

Returns

acquisition function values. Shape: (1,).

Return type

numpy.ndarray

Raises

AssertionError

`bayeso.acquisition.pure_explore(pred_std: ndarray) → ndarray`

It is a pure exploration criterion.

Parameters

- **pred_std** (*numpy.ndarray*) – posterior predictive standard deviation function over *X_test*. Shape: (1,).

Returns

acquisition function values. Shape: (1,).

Return type

numpy.ndarray

Raises

AssertionError

`bayeso.acquisition.ucb(pred_mean: ndarray, pred_std: ndarray, Y_train: ndarray | None = None, kappa: float = 2.0, increase_kappa: bool = True) → ndarray`

It is a Gaussian process upper confidence bound criterion.

Parameters

- **pred_mean** (*numpy.ndarray*) – posterior predictive mean function over X_{test} . Shape: (1,).
- **pred_std** (*numpy.ndarray*) – posterior predictive standard deviation function over X_{test} . Shape: (1,).
- **Y_train** (*numpy.ndarray*, *optional*) – outputs of X_{train} . Shape: (n, 1).
- **kappa** (*float*, *optional*) – trade-off hyperparameter between exploration and exploitation.
- **increase_kappa** (*bool.*, *optional*) – flag for increasing a kappa value as Y_{train} grows. If Y_{train} is None, it is ignored, which means *kappa* is fixed.

Returns

acquisition function values. Shape: (1,).

Return type

numpy.ndarray

Raises

AssertionError

8.2 bayeso.constants

This file declares various default constants. If you would like to see the details, check out the Python script in the repository directly.

8.3 bayeso.covariance

It defines covariance functions and their associated functions. Derivatives of covariance functions with respect to hyperparameters are described in [these notes](#).

`bayeso.covariance.choose_fun_cov(str_cov: str) → Callable`

It chooses a covariance function.

Parameters

str_cov (*str.*) – the name of covariance function.

Returns

covariance function.

Return type

callable

Raises

AssertionError

`bayeso.covariance.choose_fun_grad_cov(str_cov: str) → Callable`

It chooses a function for computing gradients of covariance function.

Parameters

str_cov (*str.*) – the name of covariance function.

Returns

function for computing gradients of covariance function.

Return type

callable

Raises

AssertionError

`bayeso.covariance.cov_main(str_cov: str, X: ndarray, Xp: ndarray, hyps: dict, same_X_Xp: bool, jitter: float = 1e-05) → ndarray`

It computes kernel matrix over X and Xp , where $hyps$ is given.

Parameters

- **str_cov** (*str.*) – the name of covariance function.
- **X** (*numpy.ndarray*) – one inputs. Shape: (n, d).
- **Xp** (*numpy.ndarray*) – another inputs. Shape: (m, d).
- **hyps** (*dict.*) – dictionary of hyperparameters for covariance function.
- **same_X_Xp** (*bool.*) – flag for checking X and Xp are same.
- **jitter** (*float, optional*) – jitter for diagonal entries.

Returns

kernel matrix over X and Xp . Shape: (n, m).

Return type

numpy.ndarray

Raises

AssertionError, ValueError

`bayeso.covariance.cov_matern32(X: ndarray, Xp: ndarray, lengthscales: ndarray | float, signal: float) → ndarray`

It computes Matern 3/2 kernel over X and Xp , where $lengthscales$ and $signal$ are given.

Parameters

- **X** (*numpy.ndarray*) – inputs. Shape: (n, d).
- **Xp** (*numpy.ndarray*) – another inputs. Shape: (m, d).
- **lengthscales** (*numpy.ndarray, or float*) – length scales. Shape: (d,) or ().
- **signal** (*float*) – coefficient for signal.

Returns

kernel values over X and Xp . Shape: (n, m).

Return type

numpy.ndarray

Raises

AssertionError

`bayeso.covariance.cov_matern52(X: ndarray, Xp: ndarray, lengthscales: ndarray | float, signal: float) → ndarray`

It computes Matern 5/2 kernel over X and Xp , where *lengthscales* and *signal* are given.

Parameters

- **X** (*numpy.ndarray*) – inputs. Shape: (n, d).
- **Xp** (*numpy.ndarray*) – another inputs. Shape: (m, d).
- **lengthscales** (*numpy.ndarray*, or *float*) – length scales. Shape: (d,) or ().
- **signal** (*float*) – coefficient for signal.

Returns

kernel values over X and Xp . Shape: (n, m).

Return type

numpy.ndarray

Raises

AssertionError

`bayeso.covariance.cov_se(X: ndarray, Xp: ndarray, lengthscales: ndarray | float, signal: float) → ndarray`

It computes squared exponential kernel over X and Xp , where *lengthscales* and *signal* are given.

Parameters

- **X** (*numpy.ndarray*) – inputs. Shape: (n, d).
- **Xp** (*numpy.ndarray*) – another inputs. Shape: (m, d).
- **lengthscales** (*numpy.ndarray*, or *float*) – length scales. Shape: (d,) or ().
- **signal** (*float*) – coefficient for signal.

Returns

kernel values over X and Xp . Shape: (n, m).

Return type

numpy.ndarray

Raises

AssertionError

`bayeso.covariance.cov_set(str_cov: str, X: ndarray, Xp: ndarray, lengthscales: ndarray | float, signal: float) → ndarray`

It computes set kernel matrix over X and Xp , where *lengthscales* and *signal* are given.

Parameters

- **str_cov** (*str.*) – the name of covariance function.
- **X** (*numpy.ndarray*) – one inputs. Shape: (n, m, d).
- **Xp** (*numpy.ndarray*) – another inputs. Shape: (l, m, d).
- **lengthscales** (*numpy.ndarray*, or *float*) – length scales. Shape: (d,) or ().
- **signal** (*float*) – coefficient for signal.

Returns

set kernel matrix over X and Xp . Shape: (n, l).

Return type

numpy.ndarray

Raises

AssertionError

`bayeso.covariance.get_kernel_cholesky(X_train: ndarray, hyps: dict, str_cov: str, fix_noise: bool = True, use_gradient: bool = False, debug: bool = False) → Tuple[ndarray, ndarray, ndarray]`

This function computes a kernel inverse with Cholesky decomposition.

Parameters

- **X_train** (*numpy.ndarray*) – inputs. Shape: (n, d) or (n, m, d).
- **hyps** (*dict.*) – dictionary of hyperparameters for Gaussian process.
- **str_cov** (*str.*) – the name of covariance function.
- **fix_noise** (*bool., optional*) – flag for fixing a noise.
- **use_gradient** (*bool., optional*) – flag for computing and returning gradients of negative log marginal likelihood.
- **debug** (*bool., optional*) – flag for printing log messages.

Returns

a tuple of kernel matrix over *X_train*, lower matrix computed by Cholesky decomposition, and gradients of kernel matrix. If *use_gradient* is False, gradients of kernel matrix would be None.

Return type

tuple of (*numpy.ndarray*, *numpy.ndarray*, *numpy.ndarray*)

Raises

AssertionError, ValueError

`bayeso.covariance.get_kernel_inverse(X_train: ndarray, hyps: dict, str_cov: str, fix_noise: bool = True, use_gradient: bool = False, debug: bool = False) → Tuple[ndarray, ndarray, ndarray]`

This function computes a kernel inverse without any matrix decomposition techniques.

Parameters

- **X_train** (*numpy.ndarray*) – inputs. Shape: (n, d) or (n, m, d).
- **hyps** (*dict.*) – dictionary of hyperparameters for Gaussian process.
- **str_cov** (*str.*) – the name of covariance function.
- **fix_noise** (*bool., optional*) – flag for fixing a noise.
- **use_gradient** (*bool., optional*) – flag for computing and returning gradients of negative log marginal likelihood.
- **debug** (*bool., optional*) – flag for printing log messages.

Returns

a tuple of kernel matrix over *X_train*, kernel matrix inverse, and gradients of kernel matrix. If *use_gradient* is False, gradients of kernel matrix would be None.

Return type

tuple of (*numpy.ndarray*, *numpy.ndarray*, *numpy.ndarray*)

Raises

AssertionError

`bayeso.covariance.grad_cov_main(str_cov: str, X: ndarray, Xp: ndarray, hyps: dict, fix_noise: bool, same_X_Xp: bool = True, jitter: float = 1e-05) → ndarray`

It computes gradients of kernel matrix over hyperparameters, where *hyps* is given.

Parameters

- **str_cov** (*str.*) – the name of covariance function.
- **X** (*numpy.ndarray*) – one inputs. Shape: (n, d).
- **Xp** (*numpy.ndarray*) – another inputs. Shape: (m, d).
- **hyps** (*dict.*) – dictionary of hyperparameters for covariance function.
- **fix_noise** (*bool.*) – flag for fixing a noise.
- **same_X_Xp** (*bool., optional*) – flag for checking *X* and *Xp* are same.
- **jitter** (*float, optional*) – jitter for diagonal entries.

Returns

gradient matrix over hyperparameters. Shape: (n, m, l) where l is the number of hyperparameters.

Return type

`numpy.ndarray`

Raises

`AssertionError`

`bayeso.covariance.grad_cov_matern32(cov_X_Xp: ndarray, X: ndarray, Xp: ndarray, hyps: dict, num_hyps: int, fix_noise: bool) → ndarray`

It computes gradients of Matern 3/2 kernel over *X* and *Xp*, where *hyps* is given.

Parameters

- **cov_X_Xp** (*numpy.ndarray*) – covariance matrix. Shape: (n, m).
- **X** (*numpy.ndarray*) – one inputs. Shape: (n, d).
- **Xp** (*numpy.ndarray*) – another inputs. Shape: (m, d).
- **hyps** (*dict.*) – dictionary of hyperparameters for covariance function.
- **num_hyps** (*int.*) – the number of hyperparameters == l.
- **fix_noise** (*bool.*) – flag for fixing a noise.

Returns

gradient matrix over hyperparameters. Shape: (n, m, l).

Return type

`numpy.ndarray`

Raises

`AssertionError`

`bayeso.covariance.grad_cov_matern52(cov_X_Xp: ndarray, X: ndarray, Xp: ndarray, hyps: dict, num_hyps: int, fix_noise: bool) → ndarray`

It computes gradients of Matern 5/2 kernel over *X* and *Xp*, where *hyps* is given.

Parameters

- **cov_X_Xp** (*numpy.ndarray*) – covariance matrix. Shape: (n, m).
- **X** (*numpy.ndarray*) – one inputs. Shape: (n, d).

- **Xp** (*numpy.ndarray*) – another inputs. Shape: (m, d).
- **hyps** (*dict.*) – dictionary of hyperparameters for covariance function.
- **num_hyps** (*int.*) – the number of hyperparameters == 1.
- **fix_noise** (*bool.*) – flag for fixing a noise.

Returns

gradient matrix over hyperparameters. Shape: (n, m, l).

Return type

numpy.ndarray

Raises

AssertionError

`bayeso.covariance.grad_cov_se(cov_X_Xp: ndarray, X: ndarray, Xp: ndarray, hyps: dict, num_hyps: int, fix_noise: bool) → ndarray`

It computes gradients of squared exponential kernel over *X* and *Xp*, where *hyps* is given.

Parameters

- **cov_X_Xp** (*numpy.ndarray*) – covariance matrix. Shape: (n, m).
- **X** (*numpy.ndarray*) – one inputs. Shape: (n, d).
- **Xp** (*numpy.ndarray*) – another inputs. Shape: (m, d).
- **hyps** (*dict.*) – dictionary of hyperparameters for covariance function.
- **num_hyps** (*int.*) – the number of hyperparameters == 1.
- **fix_noise** (*bool.*) – flag for fixing a noise.

Returns

gradient matrix over hyperparameters. Shape: (n, m, l).

Return type

numpy.ndarray

Raises

AssertionError

BAYESO.BO

These files are for implementing Bayesian optimization classes.

9.1 bayeso.bo.base_bo

It defines an abstract class of Bayesian optimization.

```
class bayeso.bo.base_bo.BaseBO(range_X: ndarray, str_surrogate: str, str_acq: str,
                                str_optimizer_method_bo: str, normalize_Y: bool, str_exp: str, debug:
                                bool)
```

Bases: ABC

It is a Bayesian optimization class.

Parameters

- **range_X** (*numpy.ndarray*) – a search space. Shape: (d, 2).
- **str_surrogate** (*str.*) – the name of surrogate model.
- **str_acq** (*str.*) – the name of acquisition function.
- **str_optimizer_method_bo** (*str.*) – the name of optimization method for Bayesian optimization.
- **normalize_Y** (*bool.*) – flag for normalizing outputs.
- **str_exp** (*str.*) – the name of experiment.
- **debug** (*bool.*) – flag for printing log messages.

```
_abc_impl = <_abc_data object>
```

```
_get_bounds() → List
```

It returns list of range tuples, obtained from *self.range_X*.

Returns

list of range tuples.

Return type

list

```
_get_random_state(seed: int | None)
```

It returns a random state, defined by *seed*.

Parameters

seed (*NoneType* or *int.*) – None, or a random seed.

Returns

a random state.

Return type

numpy.random.RandomState

Raises

AssertionError

_get_samples_gaussian(*num_samples: int, seed: int | None = None*) → ndarray

It returns *num_samples* examples sampled from Gaussian distribution.

Parameters

- **num_samples** (*int.*) – the number of samples.
- **seed** (*NoneType* or *int.*, *optional*) – None, or random seed.

Returns

random examples. Shape: (*num_samples*, d).

Return type

numpy.ndarray

Raises

AssertionError

_get_samples_grid(*num_grids: int = 50*) → ndarray

It returns grids of *self.range_X*.

Parameters

num_grids (*int.*, *optional*) – the number of grids.

Returns

grids of *self.range_X*. Shape: (*num_grids*^d, d).

Return type

numpy.ndarray

Raises

AssertionError

_get_samples_halton(*num_samples: int, seed: int | None = None*) → ndarray

It returns *num_samples* examples sampled by Halton algorithm.

Parameters

- **num_samples** (*int.*) – the number of samples.
- **seed** (*NoneType* or *int.*, *optional*) – None, or random seed.

Returns

examples sampled by Halton algorithm. Shape: (*num_samples*, d).

Return type

numpy.ndarray

Raises

AssertionError

_get_samples_sobol(*num_samples: int, seed: int | None = None*) → ndarray

It returns *num_samples* examples sampled from Sobol' sequence.

Parameters

- **num_samples** (*int.*) – the number of samples.
- **seed** (*NoneType* or *int.*, *optional*) – None, or random seed.

Returns

examples sampled from Sobol’ sequence. Shape: (*num_samples*, *d*).

Return type

numpy.ndarray

Raises

AssertionError

_get_samples_uniform(*num_samples: int, seed: int | None = None*) → ndarray

It returns *num_samples* examples uniformly sampled.

Parameters

- **num_samples** (*int.*) – the number of samples.
- **seed** (*NoneType* or *int.*, *optional*) – None, or random seed.

Returns

random examples. Shape: (*num_samples*, *d*).

Return type

numpy.ndarray

Raises

AssertionError

abstract compute_acquisitions()

It is an abstract method.

abstract compute_posteriors()

It is an abstract method.

get_initials(*str_initial_method: str, num_initials: int, seed: int | None = None*) → ndarray

It returns *num_initials* examples, sampled by a sampling method *str_initial_method*.

Parameters

- **str_initial_method** (*str.*) – the name of sampling method.
- **num_initials** (*int.*) – the number of samples.
- **seed** (*NoneType* or *int.*, *optional*) – None, or random seed.

Returns

sampled examples. Shape: (*num_samples*, *d*).

Return type

numpy.ndarray

Raises

AssertionError

get_samples(*str_sampling_method: str, num_samples: int = 128, seed: int | None = None*) → ndarray

It returns *num_samples* examples, sampled by a sampling method *str_sampling_method*.

Parameters

- **str_sampling_method** (*str.*) – the name of sampling method.
- **num_samples** (*int.*, *optional*) – the number of samples.

- **seed** (*NoneType* or *int.*, *optional*) – None, or random seed.

Returns

sampled examples. Shape: (*num_samples*, *d*).

Return type

numpy.ndarray

Raises

AssertionError

abstract optimize()

It is an abstract method.

9.2 bayeso.bo.bo_w_gp

It defines a class of Bayesian optimization with Gaussian process regression.

```
class bayeso.bo.bo_w_gp.BOWGP(range_X: ndarray, str_cov: str = 'matern52', str_acq: str = 'ei', normalize_Y:
    bool = True, use_ard: bool = True, prior_mu: Callable | None = None,
    str_optimizer_method_gp: str = 'BFGS', str_optimizer_method_bo: str =
    'L-BFGS-B', str_modelselection_method: str = 'ml', str_exp: str | None =
    None, debug: bool = False)
```

Bases: [BaseBO](#)

It is a Bayesian optimization class with Gaussian process regression.

Parameters

- **range_X** (*numpy.ndarray*) – a search space. Shape: (*d*, 2).
- **str_cov** (*str.*, *optional*) – the name of covariance function.
- **str_acq** (*str.*, *optional*) – the name of acquisition function.
- **normalize_Y** (*bool.*, *optional*) – flag for normalizing outputs.
- **use_ard** (*bool.*, *optional*) – flag for automatic relevance determination.
- **prior_mu** (*NoneType*, or *callable*, *optional*) – None, or prior mean function.
- **str_optimizer_method_gp** (*str.*, *optional*) – the name of optimization method for Gaussian process regression.
- **str_optimizer_method_bo** (*str.*, *optional*) – the name of optimization method for Bayesian optimization.
- **str_modelselection_method** (*str.*, *optional*) – the name of model selection method for Gaussian process regression.
- **str_exp** (*str.*, *optional*) – the name of experiment.
- **debug** (*bool.*, *optional*) – flag for printing log messages.

_abc_impl = **<_abc_data object>**

```
_optimize(fun_negative_acquisition: Callable, str_sampling_method: str, num_samples: int, seed: int |
    None = None) → Tuple[ndarray, ndarray]
```

It optimizes *fun_negative_function* with *self.str_optimizer_method_bo*. *num_samples* examples are determined by *str_sampling_method*, to start acquisition function optimization.

Parameters

- **fun_negative_acquisition** (*callable*) – negative acquisition function.
- **str_sampling_method** (*str.*) – the name of sampling method.
- **num_samples** (*int.*) – the number of samples.
- **seed** (*int.*, *optional*) – a random seed.

Returns

tuple of next point to evaluate and all candidates determined by acquisition function optimization. Shape: ((d,), (num_samples, d)).

Return type

(numpy.ndarray, numpy.ndarray)

compute_acquisitions(*X: ndarray, X_train: ndarray, Y_train: ndarray, cov_X_X: ndarray, inv_cov_X_X: ndarray, hyps: dict*) → ndarray

It computes acquisition function values over 'X', where *X_train*, *Y_train*, *cov_X_X*, *inv_cov_X_X*, and *hyps* are given.

Parameters

- **X** (*numpy.ndarray*) – inputs. Shape: (l, d) or (l, m, d).
- **X_train** (*numpy.ndarray*) – inputs. Shape: (n, d) or (n, m, d).
- **Y_train** (*numpy.ndarray*) – outputs. Shape: (n, 1).
- **cov_X_X** (*numpy.ndarray*) – kernel matrix over *X_train*. Shape: (n, n).
- **inv_cov_X_X** (*numpy.ndarray*) – kernel matrix inverse over *X_train*. Shape: (n, n).
- **hyps** (*dict.*) – dictionary of hyperparameters.

Returns

acquisition function values over X. Shape: (l,).

Return type

numpy.ndarray

Raises

AssertionError

compute_posteriors(*X_train: ndarray, Y_train: ndarray, X_test: ndarray, cov_X_X: ndarray, inv_cov_X_X: ndarray, hyps: dict*) → ndarray

It returns posterior mean and standard deviation functions over *X_test*.

Parameters

- **X_train** (*numpy.ndarray*) – inputs. Shape: (n, d) or (n, m, d).
- **Y_train** (*numpy.ndarray*) – outputs. Shape: (n, 1).
- **X_test** (*numpy.ndarray*) – inputs. Shape: (l, d) or (l, m, d).
- **cov_X_X** (*numpy.ndarray*) – kernel matrix over *X_train*. Shape: (n, n).
- **inv_cov_X_X** (*numpy.ndarray*) – kernel matrix inverse over *X_train*. Shape: (n, n).
- **hyps** (*dict.*) – dictionary of hyperparameters for Gaussian process.

Returns

posterior mean and standard deviation functions over *X_test*. Shape: ((l,), (l,)).

Return type

(numpy.ndarray, numpy.ndarray)

Raises

AssertionError

optimize(*X_train*: ndarray, *Y_train*: ndarray, *str_sampling_method*: str = 'sobol', *num_samples*: int = 128, *str_mlm_method*: str = 'regular', *seed*: int | None = None) → Tuple[ndarray, dict]

It computes acquired example, candidates of acquired examples, acquisition function values for the candidates, covariance matrix, inverse matrix of the covariance matrix, hyperparameters optimized, and execution times.

Parameters

- **X_train** (numpy.ndarray) – inputs. Shape: (n, d) or (n, m, d).
- **Y_train** (numpy.ndarray) – outputs. Shape: (n, 1).
- **str_sampling_method** (str., optional) – the name of sampling method for acquisition function optimization.
- **num_samples** (int., optional) – the number of samples.
- **str_mlm_method** (str., optional) – the name of marginal likelihood maximization method for Gaussian process regression.
- **seed** (int., optional) – a random seed.

Returns

acquired example and dictionary of information. Shape: ((d,), dict.).

Return type

(numpy.ndarray, dict.)

Raises

AssertionError

9.3 bayeso.bo.bo_w_tp

It defines a class of Bayesian optimization with Student-*t* process regression.

class bayeso.bo.bo_w_tp.**BOwTP**(*range_X*: ndarray, *str_cov*: str = 'matern52', *str_acq*: str = 'ei', *normalize_Y*: bool = True, *use_ard*: bool = True, *prior_mu*: Callable | None = None, *str_optimizer_method_tp*: str = 'SLSQP', *str_optimizer_method_bo*: str = 'L-BFGS-B', *str_exp*: str | None = None, *debug*: bool = False)

Bases: [BaseBO](#)

It is a Bayesian optimization class with Student-*t* process regression.

Parameters

- **range_X** (numpy.ndarray) – a search space. Shape: (d, 2).
- **str_cov** (str., optional) – the name of covariance function.
- **str_acq** (str., optional) – the name of acquisition function.
- **normalize_Y** (bool., optional) – flag for normalizing outputs.
- **use_ard** (bool., optional) – flag for automatic relevance determination.
- **prior_mu** (NoneType, or callable, optional) – None, or prior mean function.
- **str_optimizer_method_tp** (str., optional) – the name of optimization method for Student-*t* process regression.

- **str_optimizer_method_bo** (*str.*, *optional*) – the name of optimization method for Bayesian optimization.
- **str_exp** (*str.*, *optional*) – the name of experiment.
- **debug** (*bool.*, *optional*) – flag for printing log messages.

_abc_impl = <_abc_data object>

_optimize(*fun_negative_acquisition: Callable*, *str_sampling_method: str*, *num_samples: int*, *seed: int | None = None*) → Tuple[ndarray, ndarray]

It optimizes *fun_negative_function* with *self.str_optimizer_method_bo*. *num_samples* examples are determined by *str_sampling_method*, to start acquisition function optimization.

Parameters

- **fun_negative_acquisition** (*callable*) – negative acquisition function.
- **str_sampling_method** (*str.*) – the name of sampling method.
- **num_samples** (*int.*) – the number of samples.
- **seed** (*int.*, *optional*) – a random seed.

Returns

tuple of next point to evaluate and all candidates determined by acquisition function optimization. Shape: ((d,), (num_samples, d)).

Return type

(numpy.ndarray, numpy.ndarray)

compute_acquisitions(*X: ndarray*, *X_train: ndarray*, *Y_train: ndarray*, *cov_X_X: ndarray*, *inv_cov_X_X: ndarray*, *hyps: dict*) → ndarray

It computes acquisition function values over ‘X’, where *X_train*, *Y_train*, *cov_X_X*, *inv_cov_X_X*, and *hyps* are given.

Parameters

- **X** (*numpy.ndarray*) – inputs. Shape: (l, d) or (l, m, d).
- **X_train** (*numpy.ndarray*) – inputs. Shape: (n, d) or (n, m, d).
- **Y_train** (*numpy.ndarray*) – outputs. Shape: (n, 1).
- **cov_X_X** (*numpy.ndarray*) – kernel matrix over *X_train*. Shape: (n, n).
- **inv_cov_X_X** (*numpy.ndarray*) – kernel matrix inverse over *X_train*. Shape: (n, n).
- **hyps** (*dict.*) – dictionary of hyperparameters.

Returns

acquisition function values over X. Shape: (l,).

Return type

numpy.ndarray

Raises

AssertionError

compute_posteriors(*X_train: ndarray*, *Y_train: ndarray*, *X_test: ndarray*, *cov_X_X: ndarray*, *inv_cov_X_X: ndarray*, *hyps: dict*) → ndarray

It returns posterior mean and standard deviation over *X_test*.

Parameters

- **X_train** (*numpy.ndarray*) – inputs. Shape: (n, d) or (n, m, d).
- **Y_train** (*numpy.ndarray*) – outputs. Shape: (n, 1).
- **X_test** (*numpy.ndarray*) – inputs. Shape: (l, d) or (l, m, d).
- **cov_X_X** (*numpy.ndarray*) – kernel matrix over *X_train*. Shape: (n, n).
- **inv_cov_X_X** (*numpy.ndarray*) – kernel matrix inverse over *X_train*. Shape: (n, n).
- **hyps** (*dict.*) – dictionary of hyperparameters for Gaussian process.

Returns

posterior mean and standard deviation over *X_test*. Shape: ((l,), (l,)).

Return type

(*numpy.ndarray*, *numpy.ndarray*)

Raises

AssertionError

optimize(*X_train: ndarray*, *Y_train: ndarray*, *str_sampling_method: str* = 'sobol', *num_samples: int* = 128, *seed: int | None* = None) → Tuple[*ndarray*, *dict*]

It computes acquired example, candidates of acquired examples, acquisition function values for the candidates, covariance matrix, inverse matrix of the covariance matrix, hyperparameters optimized, and execution times.

Parameters

- **X_train** (*numpy.ndarray*) – inputs. Shape: (n, d) or (n, m, d).
- **Y_train** (*numpy.ndarray*) – outputs. Shape: (n, 1).
- **str_sampling_method** (*str.*, *optional*) – the name of sampling method for acquisition function optimization.
- **num_samples** (*int.*, *optional*) – the number of samples.
- **seed** (*int.*, *optional*) – a random seed.

Returns

acquired example and dictionary of information. Shape: ((d,), *dict.*).

Return type

(*numpy.ndarray*, *dict.*)

Raises

AssertionError

9.4 bayeso.bo.bo_w_trees

It defines a class of Bayesian optimization with tree-based surrogate models.

class bayeso.bo.bo_w_trees.**BOwTrees**(*range_X: ndarray*, *str_surrogate: str* = 'rf', *str_acq: str* = 'ei', *normalize_Y: bool* = True, *str_optimizer_method_bo: str* = 'random_search', *str_exp: str | None* = None, *debug: bool* = False)

Bases: *BaseBO*

It is a Bayesian optimization class with tree-based surrogate models.

Parameters

- **range_X** (*numpy.ndarray*) – a search space. Shape: (d, 2).

- **str_surrogate** (*str.*, *optional*) – the name of surrogate model.
- **str_acq** (*str.*, *optional*) – the name of acquisition function.
- **normalize_Y** (*bool.*, *optional*) – flag for normalizing outputs.
- **str_optimizer_method_bo** (*str.*, *optional*) – the name of optimization method for Bayesian optimization.
- **str_exp** (*str.*, *optional*) – the name of experiment.
- **debug** (*bool.*, *optional*) – flag for printing log messages.

_abc_impl = <_abc_data object>

compute_acquisitions(*X: ndarray, X_train: ndarray, Y_train: ndarray, trees: List*) → ndarray

It computes acquisition function values over ‘X’, where *X_train* and *Y_train* are given.

Parameters

- **X** (*numpy.ndarray*) – inputs. Shape: (l, d).
- **X_train** (*numpy.ndarray*) – inputs. Shape: (n, d).
- **Y_train** (*numpy.ndarray*) – outputs. Shape: (n, 1).
- **trees** (*list*) – list of trees.

Returns

acquisition function values over X. Shape: (l,).

Return type

numpy.ndarray

Raises

AssertionError

compute_posteriors(*X: ndarray, trees: List*) → ndarray

It returns posterior mean and standard deviation functions over X.

Parameters

- **X** (*numpy.ndarray*) – inputs to test. Shape: (l, d).
- **trees** (*list*) – list of trees.

Returns

posterior mean and standard deviation functions over X. Shape: ((l,), (l,)).

Return type

(numpy.ndarray, numpy.ndarray)

Raises

AssertionError

get_trees(*X_train, Y_train, num_trees=100, depth_max=5, size_min_leaf=1*)

It returns a list of trees.

Parameters

- **X_train** (*numpy.ndarray*) – inputs. Shape: (n, d).
- **Y_train** (*numpy.ndarray*) – outputs. Shape: (n, 1).
- **num_trees** (*int.*, *optional*) – the number of trees.
- **depth_max** (*int.*, *optional*) – maximum depth.

- **size_min_leaf** (*int.*, *optional*) – minimum size of leaves.

Returns

list of trees.

Return type

list

Raises

AssertionError

optimize(*X_train: ndarray, Y_train: ndarray, str_sampling_method: str = 'uniform', num_samples: int = 5000, seed: int | None = None*) → Tuple[ndarray, dict]

It computes acquired example, candidates of acquired examples, acquisition function values for the candidates, covariance matrix, inverse matrix of the covariance matrix, hyperparameters optimized, and execution times.

Parameters

- **X_train** (*numpy.ndarray*) – inputs. Shape: (n, d).
- **Y_train** (*numpy.ndarray*) – outputs. Shape: (n, 1).
- **str_sampling_method** (*str.*, *optional*) – the name of sampling method for acquisition function optimization.
- **num_samples** (*int.*, *optional*) – the number of samples.
- **seed** (*int.*, *optional*) – a random seed.

Returns

acquired example and dictionary of information. Shape: ((d,), dict.).

Return type

(numpy.ndarray, dict.)

Raises

AssertionError

BAYESO.GP

These files are for implementing Gaussian process regression. It is implemented, based on the following article:

(i) Rasmussen, C. E., & Williams, C. K. (2006). Gaussian Process Regression for Machine Learning. MIT Press.

10.1 bayeso.gp.gp

It defines Gaussian process regression.

```
bayeso.gp.gp.predict_with_cov(X_train: ndarray, Y_train: ndarray, X_test: ndarray, cov_X_X: ndarray,  
                             inv_cov_X_X: ndarray, hyps: dict, str_cov: str = 'matern52', prior_mu:  
                             Callable | None = None, debug: bool = False) → Tuple[ndarray, ndarray,  
                             ndarray]
```

This function returns posterior mean and posterior standard deviation functions over *X_test*, computed by Gaussian process regression with *X_train*, *Y_train*, *cov_X_X*, *inv_cov_X_X*, and *hyps*.

Parameters

- **X_train** (*numpy.ndarray*) – inputs. Shape: (n, d) or (n, m, d).
- **Y_train** (*numpy.ndarray*) – outputs. Shape: (n, 1).
- **X_test** (*numpy.ndarray*) – inputs. Shape: (l, d) or (l, m, d).
- **cov_X_X** (*numpy.ndarray*) – kernel matrix over *X_train*. Shape: (n, n).
- **inv_cov_X_X** (*numpy.ndarray*) – kernel matrix inverse over *X_train*. Shape: (n, n).
- **hyps** (*dict.*) – dictionary of hyperparameters for Gaussian process.
- **str_cov** (*str.*, *optional*) – the name of covariance function.
- **prior_mu** (*NoneType*, or *callable*, *optional*) – None, or prior mean function.
- **debug** (*bool.*, *optional*) – flag for printing log messages.

Returns

a tuple of posterior mean function over *X_test*, posterior standard deviation function over *X_test*, and posterior covariance matrix over *X_test*. Shape: ((l, 1), (l, 1), (l, l)).

Return type

tuple of (*numpy.ndarray*, *numpy.ndarray*, *numpy.ndarray*)

Raises

AssertionError

`bayeso.gp.gp.predict_with_hyps`(*X_train*: ndarray, *Y_train*: ndarray, *X_test*: ndarray, *hyps*: dict, *str_cov*: str = 'matern52', *prior_mu*: Callable | None = None, *debug*: bool = False) → Tuple[ndarray, ndarray, ndarray]

This function returns posterior mean and posterior standard deviation functions over *X_test*, computed by Gaussian process regression with *X_train*, *Y_train*, and *hyps*.

Parameters

- **X_train** (*numpy.ndarray*) – inputs. Shape: (n, d) or (n, m, d).
- **Y_train** (*numpy.ndarray*) – outputs. Shape: (n, 1).
- **X_test** (*numpy.ndarray*) – inputs. Shape: (l, d) or (l, m, d).
- **hyps** (*dict.*) – dictionary of hyperparameters for Gaussian process.
- **str_cov** (*str.*, *optional*) – the name of covariance function.
- **prior_mu** (*NoneType*, or *callable*, *optional*) – None, or prior mean function.
- **debug** (*bool.*, *optional*) – flag for printing log messages.

Returns

a tuple of posterior mean function over *X_test*, posterior standard deviation function over *X_test*, and posterior covariance matrix over *X_test*. Shape: ((l, 1), (l, 1), (l, l)).

Return type

tuple of (*numpy.ndarray*, *numpy.ndarray*, *numpy.ndarray*)

Raises

AssertionError

`bayeso.gp.gp.predict_with_optimized_hyps`(*X_train*: ndarray, *Y_train*: ndarray, *X_test*: ndarray, *str_cov*: str = 'matern52', *str_optimizer_method*: str = 'BFGS', *prior_mu*: Callable | None = None, *fix_noise*: float = True, *debug*: bool = False) → Tuple[ndarray, ndarray, ndarray]

This function returns posterior mean and posterior standard deviation functions over *X_test*, computed by the Gaussian process regression optimized with *X_train* and *Y_train*.

Parameters

- **X_train** (*numpy.ndarray*) – inputs. Shape: (n, d) or (n, m, d).
- **Y_train** (*numpy.ndarray*) – outputs. Shape: (n, 1).
- **X_test** (*numpy.ndarray*) – inputs. Shape: (l, d) or (l, m, d).
- **str_cov** (*str.*, *optional*) – the name of covariance function.
- **str_optimizer_method** (*str.*, *optional*) – the name of optimization method.
- **prior_mu** (*NoneType*, or *callable*, *optional*) – None, or prior mean function.
- **fix_noise** (*bool.*, *optional*) – flag for fixing a noise.
- **debug** (*bool.*, *optional*) – flag for printing log messages.

Returns

a tuple of posterior mean function over *X_test*, posterior standard deviation function over *X_test*, and posterior covariance matrix over *X_test*. Shape: ((l, 1), (l, 1), (l, l)).

Return type

tuple of (*numpy.ndarray*, *numpy.ndarray*, *numpy.ndarray*)

Raises

AssertionError

`bayeso.gp.gp.sample_functions(mu: ndarray, Sigma: ndarray, num_samples: int = 1) → ndarray`

It samples *num_samples* functions from multivariate Gaussian distribution (mu, Sigma).

Parameters

- **mu** (*numpy.ndarray*) – mean vector. Shape: (n,).
- **Sigma** (*numpy.ndarray*) – covariance matrix. Shape: (n, n).
- **num_samples** (*int.*, *optional*) – the number of sampled functions

Returns

sampled functions. Shape: (num_samples, n).

Return type

numpy.ndarray

Raises

AssertionError

10.2 bayeso.gp.gp_likelihood

It defines the functions related to likelihood for Gaussian process regression.

`bayeso.gp.gp_likelihood.neg_log_ml(X_train: ndarray, Y_train: ndarray, hyps: ndarray, str_cov: str, prior_mu_train: ndarray, use_ard: bool = True, fix_noise: bool = True, use_cholesky: bool = True, use_gradient: bool = True, debug: bool = False) → float | Tuple[float, ndarray]`

This function computes a negative log marginal likelihood.

Parameters

- **X_train** (*numpy.ndarray*) – inputs. Shape: (n, d) or (n, m, d).
- **Y_train** (*numpy.ndarray*) – outputs. Shape: (n, 1).
- **hyps** (*numpy.ndarray*) – hyperparameters for Gaussian process. Shape: (h,).
- **str_cov** (*str.*) – the name of covariance function.
- **prior_mu_train** (*numpy.ndarray*) – the prior values computed by `get_prior_mu()`. Shape: (n, 1).
- **use_ard** (*bool.*, *optional*) – flag for automatic relevance determination.
- **fix_noise** (*bool.*, *optional*) – flag for fixing a noise.
- **use_cholesky** (*bool.*, *optional*) – flag for using a cholesky decomposition.
- **use_gradient** (*bool.*, *optional*) – flag for computing and returning gradients of negative log marginal likelihood.
- **debug** (*bool.*, *optional*) – flag for printing log messages.

Returns

negative log marginal likelihood, or (negative log marginal likelihood, gradients of the likelihood).

Return type

float, or tuple of (float, np.ndarray)

Raises

AssertionError

`bayeso.gp.gp_likelihood.neg_log_pseudo_l_loocv(X_train: ndarray, Y_train: ndarray, hyps: ndarray, str_cov: str, prior_mu_train: ndarray, fix_noise: bool = True, debug: bool = False) → float`

It computes a negative log pseudo-likelihood using leave-one-out cross-validation.

Parameters

- **X_train** (*numpy.ndarray*) – inputs. Shape: (n, d) or (n, m, d).
- **Y_train** (*numpy.ndarray*) – outputs. Shape: (n, 1).
- **hyps** (*numpy.ndarray*) – hyperparameters for Gaussian process. Shape: (h,).
- **str_cov** (*str.*) – the name of covariance function.
- **prior_mu_train** (*numpy.ndarray*) – the prior values computed by `get_prior_mu()`. Shape: (n, 1).
- **fix_noise** (*bool., optional*) – flag for fixing a noise.
- **debug** (*bool., optional*) – flag for printing log messages.

Returns

negative log pseudo-likelihood.

Return type

float

Raises

AssertionError

10.3 bayeso.gp.gp_kernel

It defines the functions related to kernels for Gaussian process regression.

`bayeso.gp.gp_kernel.get_optimized_kernel(X_train: ndarray, Y_train: ndarray, prior_mu: Callable | None, str_cov: str, str_optimizer_method: str = 'BFGS', str_modelselection_method: str = 'ml', use_ard: bool = True, fix_noise: bool = True, debug: bool = False) → Tuple[ndarray, ndarray, dict]`

This function computes the kernel matrix optimized by optimization method specified, its inverse matrix, and the optimized hyperparameters.

Parameters

- **X_train** (*numpy.ndarray*) – inputs. Shape: (n, d) or (n, m, d).
- **Y_train** (*numpy.ndarray*) – outputs. Shape: (n, 1).
- **prior_mu** (*callable or NoneType*) – prior mean function or None.
- **str_cov** (*str.*) – the name of covariance function.
- **str_optimizer_method** (*str., optional*) – the name of optimization method.
- **str_modelselection_method** (*str., optional*) – the name of model selection method.
- **use_ard** (*bool., optional*) – flag for using automatic relevance determination.

- **fix_noise** (*bool.*, *optional*) – flag for fixing a noise.
- **debug** (*bool.*, *optional*) – flag for printing log messages.

Returns

a tuple of kernel matrix over X_{train} , kernel matrix inverse, and dictionary of hyperparameters.

Return type

tuple of (numpy.ndarray, numpy.ndarray, dict.)

Raises

AssertionError, ValueError

BAYESO.TP

These files are for implementing Student-*t* process regression. It is implemented, based on the following article:

- (i) Rasmussen, C. E., & Williams, C. K. (2006). Gaussian Process Regression for Machine Learning. MIT Press.
- (ii) Shah, A., Wilson, A. G., & Ghahramani, Z. (2014). Student-*t* Processes as Alternatives to Gaussian Processes. In Proceedings of the 17th International Conference on Artificial Intelligence and Statistics (pp. 877-885).

11.1 bayeso.tp.tp

It defines Student-*t* process regression.

bayeso.tp.tp.predict_with_cov(*X_train*: ndarray, *Y_train*: ndarray, *X_test*: ndarray, *cov_X_X*: ndarray, *inv_cov_X_X*: ndarray, *hyps*: dict, *str_cov*: str = 'matern52', *prior_mu*: Callable | None = None, *debug*: bool = False) → Tuple[float, ndarray, ndarray, ndarray]

This function returns degree of freedom, posterior mean, posterior standard variance, and posterior covariance functions over *X_test*, computed by Student-*t* process regression with *X_train*, *Y_train*, *cov_X_X*, *inv_cov_X_X*, and *hyps*.

Parameters

- **X_train** (numpy.ndarray) – inputs. Shape: (n, d) or (n, m, d).
- **Y_train** (numpy.ndarray) – outputs. Shape: (n, 1).
- **X_test** (numpy.ndarray) – inputs. Shape: (l, d) or (l, m, d).
- **cov_X_X** (numpy.ndarray) – kernel matrix over *X_train*. Shape: (n, n).
- **inv_cov_X_X** (numpy.ndarray) – kernel matrix inverse over *X_train*. Shape: (n, n).
- **hyps** (dict.) – dictionary of hyperparameters for Student-*t* process.
- **str_cov** (str., optional) – the name of covariance function.
- **prior_mu** (NoneType, or callable, optional) – None, or prior mean function.
- **debug** (bool., optional) – flag for printing log messages.

Returns

a tuple of degree of freedom, posterior mean function over *X_test*, posterior standard variance function over *X_test*, and posterior covariance matrix over *X_test*. Shape: ((), (l, 1), (l, 1), (l, 1)).

Return type

tuple of (float, numpy.ndarray, numpy.ndarray, numpy.ndarray)

Raises

AssertionError

`bayeso.tp.tp.predict_with_hyps(X_train: ndarray, Y_train: ndarray, X_test: ndarray, hyps: dict, str_cov: str = 'matern52', prior_mu: Callable | None = None, debug: bool = False) → Tuple[float, ndarray, ndarray, ndarray]`

This function returns degree of freedom, posterior mean, posterior standard variance, and posterior covariance functions over X_{test} , computed by Student-\$t\$ process regression with X_{train} , Y_{train} , and $hyps$.

Parameters

- **X_train** (*numpy.ndarray*) – inputs. Shape: (n, d) or (n, m, d).
- **Y_train** (*numpy.ndarray*) – outputs. Shape: (n, 1).
- **X_test** (*numpy.ndarray*) – inputs. Shape: (l, d) or (l, m, d).
- **hyps** (*dict.*) – dictionary of hyperparameters for Student-\$t\$ process.
- **str_cov** (*str., optional*) – the name of covariance function.
- **prior_mu** (*NoneType, or callable, optional*) – None, or prior mean function.
- **debug** (*bool., optional*) – flag for printing log messages.

Returns

a tuple of degree of freedom, posterior mean function over X_{test} , posterior standrad variance function over X_{test} , and posterior covariance matrix over X_{test} . Shape: ((, (l, 1), (l, 1), (l, 1)).

Return type

tuple of (float, *numpy.ndarray*, *numpy.ndarray*, *numpy.ndarray*)

Raises

AssertionError

`bayeso.tp.tp.predict_with_optimized_hyps(X_train: ndarray, Y_train: ndarray, X_test: ndarray, str_cov: str = 'matern52', str_optimizer_method: str = 'SLSQP', prior_mu: Callable | None = None, fix_noise: float = True, debug: bool = False) → Tuple[float, ndarray, ndarray, ndarray]`

This function returns degree of freedom, posterior mean, posterior standard variance, and posterior covariance functions over X_{test} , computed by the Student-\$t\$ process regression optimized with X_{train} and Y_{train} .

Parameters

- **X_train** (*numpy.ndarray*) – inputs. Shape: (n, d) or (n, m, d).
- **Y_train** (*numpy.ndarray*) – outputs. Shape: (n, 1).
- **X_test** (*numpy.ndarray*) – inputs. Shape: (l, d) or (l, m, d).
- **str_cov** (*str., optional*) – the name of covariance function.
- **str_optimizer_method** (*str., optional*) – the name of optimization method.
- **prior_mu** (*NoneType, or callable, optional*) – None, or prior mean function.
- **fix_noise** (*bool., optional*) – flag for fixing a noise.
- **debug** (*bool., optional*) – flag for printing log messages.

Returns

a tuple of degree of freedom, posterior mean function over X_{test} , posterior standrad variance function over X_{test} , and posterior covariance matrix over X_{test} . Shape: ((, (l, 1), (l, 1), (l, 1)).

Return type

tuple of (float, numpy.ndarray, numpy.ndarray, numpy.ndarray)

Raises

AssertionError

`bayeso.tp.tp.sample_functions(nu: float, mu: ndarray, Sigma: ndarray, num_samples: int = 1) → ndarray`

It samples *num_samples* functions from multivariate Student-*t* distribution (nu, mu, Sigma).

Parameters

- **mu** (*numpy.ndarray*) – mean vector. Shape: (n,).
- **Sigma** (*numpy.ndarray*) – covariance matrix. Shape: (n, n).
- **num_samples** (*int.*, *optional*) – the number of sampled functions

Returns

sampled functions. Shape: (num_samples, n).

Return type

numpy.ndarray

Raises

AssertionError

11.2 bayeso.tp.tp_likelihood

It defines the functions related to likelihood for Student-*t* process regression.

`bayeso.tp.tp_likelihood.neg_log_ml(X_train: ndarray, Y_train: ndarray, hypts: ndarray, str_cov: str, prior_mu_train: ndarray, use_ard: bool = True, fix_noise: bool = True, use_gradient: bool = True, debug: bool = False) → float | Tuple[float, ndarray]`

This function computes a negative log marginal likelihood.

Parameters

- **X_train** (*numpy.ndarray*) – inputs. Shape: (n, d) or (n, m, d).
- **Y_train** (*numpy.ndarray*) – outputs. Shape: (n, 1).
- **hypts** (*numpy.ndarray*) – hyperparameters for Gaussian process. Shape: (h,).
- **str_cov** (*str.*) – the name of covariance function.
- **prior_mu_train** (*numpy.ndarray*) – the prior values computed by `get_prior_mu()`. Shape: (n, 1).
- **use_ard** (*bool.*, *optional*) – flag for automatic relevance determination.
- **fix_noise** (*bool.*, *optional*) – flag for fixing a noise.
- **use_gradient** (*bool.*, *optional*) – flag for computing and returning gradients of negative log marginal likelihood.
- **debug** (*bool.*, *optional*) – flag for printing log messages.

Returns

negative log marginal likelihood, or (negative log marginal likelihood, gradients of the likelihood).

Return type

float, or tuple of (float, np.ndarray)

Raises

AssertionError

11.3 bayeso.tp.tp_kernel

It defines the functions related to kernels for Student-*t* process regression.

`bayeso.tp.tp_kernel.get_optimized_kernel` (*X_train*: ndarray, *Y_train*: ndarray, *prior_mu*: Callable | None, *str_cov*: str, *str_optimizer_method*: str = 'SLSQP', *use_ard*: bool = True, *fix_noise*: bool = True, *debug*: bool = False) → Tuple[ndarray, ndarray, dict]

This function computes the kernel matrix optimized by optimization method specified, its inverse matrix, and the optimized hyperparameters.

Parameters

- **X_train** (*numpy.ndarray*) – inputs. Shape: (n, d) or (n, m, d).
- **Y_train** (*numpy.ndarray*) – outputs. Shape: (n, 1).
- **prior_mu** (*callable or NoneType*) – prior mean function or None.
- **str_cov** (*str.*) – the name of covariance function.
- **str_optimizer_method** (*str., optional*) – the name of optimization method.
- **use_ard** (*bool., optional*) – flag for using automatic relevance determination.
- **fix_noise** (*bool., optional*) – flag for fixing a noise.
- **debug** (*bool., optional*) – flag for printing log messages.

Returns

a tuple of kernel matrix over *X_train*, kernel matrix inverse, and dictionary of hyperparameters.

Return type

tuple of (numpy.ndarray, numpy.ndarray, dict.)

Raises

AssertionError, ValueError

BAYESO.TREES

These files are written to implement tree-based regression models.

12.1 bayeso.trees.trees_common

It defines a common function for tree-based surrogates.

`bayeso.trees.trees_common._mse(Y: ndarray) → float`

It returns a mean squared loss over *Y*.

Parameters

Y (*numpy.ndarray*) – outputs in a leaf.

Returns

a loss value.

Return type

float

Raises

AssertionError

`bayeso.trees.trees_common._predict_by_tree(bx: ndarray, tree: dict) → Tuple[float, float]`

It predicts a posterior distribution over *bx*, given *tree*.

Parameters

- **bx** (*numpy.ndarray*) – an input. Shape: (d,).
- **tree** (*dict.*) – a decision tree.

Returns

posterior mean and standard deviation estimates.

Return type

(float, float)

Raises

AssertionError

`bayeso.trees.trees_common._predict_by_trees(bx: ndarray, list_trees: list) → Tuple[float, float]`

It predicts a posterior distribution over *bx*, given *list_trees*.

Parameters

- **bx** (*numpy.ndarray*) – an input. Shape: (d,).
- **list_trees** (*list*) – a list of decision trees.

Returns

posterior mean and standard deviation estimates.

Return type

(float, float)

Raises

AssertionError

`bayeso.trees.trees_common._split(X: ndarray, Y: ndarray, num_features: int, split_random_location: bool)`
→ dict

It splits *X* and *Y* to left and right leaves as a dictionary including split dimension and split location.

Parameters

- **X** (*numpy.ndarray*) – inputs. Shape: (n, d).
- **Y** (*numpy.ndarray*) – outputs. Shape: (n, 1).
- **num_features** (*int*.) – the number of features to split.
- **split_random_location** (*bool*.) – flag for setting a split location randomly or not.

Returns

a dictionary of left and right leaves, split dimension, and split location.

Return type

dict.

Raises

AssertionError

`bayeso.trees.trees_common._split_deterministic(X: ndarray, Y: ndarray, dim_to_split: int) → Tuple[int, float, Tuple]`

`bayeso.trees.trees_common._split_left_right(X: ndarray, Y: ndarray, dim_to_split: int, val_to_split: float) → tuple`

It splits *X* and *Y* to left and right leaves.

Parameters

- **X** (*numpy.ndarray*) – inputs. Shape: (n, d).
- **Y** (*numpy.ndarray*) – outputs. Shape: (n, 1).
- **dim_to_split** (*int*.) – a dimension to split.
- **val_to_split** (*float*) – a value to split.

Returns

a tuple of left and right leaves.

Return type

tuple

Raises

AssertionError

`bayeso.trees.trees_common._split_random(X: ndarray, Y: ndarray, dim_to_split: int) → Tuple[int, float, Tuple]`

```
bayeso.trees.trees_common.compute_sigma(preds_mu_leaf: ndarray, preds_sigma_leaf: ndarray,
                                         min_sigma: float = 0.0) → ndarray
```

It computes predictive standard deviation estimates.

Parameters

- **preds_mu_leaf** (*numpy.ndarray*) – predictive mean estimates of leaf. Shape: (n,).
- **preds_sigma_leaf** (*numpy.ndarray*) – predictive standard deviation estimates of leaf. Shape: (n,).
- **min_sigma** (*float*) – threshold for minimum standard deviation.

Returns

predictive standard deviation estimates. Shape: (n,).

Return type

numpy.ndarray

Raises

AssertionError

```
bayeso.trees.trees_common.get_inputs_from_leaf(leaf: list) → ndarray
```

It returns an input from a leaf.

Parameters

leaf (*list*) – pairs of input and output in a leaf.

Returns

an input. Shape: (n, d).

Return type

numpy.ndarray

Raises

AssertionError

```
bayeso.trees.trees_common.get_outputs_from_leaf(leaf: list) → ndarray
```

It returns an output from a leaf.

Parameters

leaf (*list*) – pairs of input and output in a leaf.

Returns

an output. Shape: (n, 1).

Return type

numpy.ndarray

Raises

AssertionError

```
bayeso.trees.trees_common.mse(left_right: tuple) → float
```

It returns a mean squared loss over *left_right*.

Parameters

left_right (*tuple*) – a tuple of left and right leaves.

Returns

a loss value.

Return type

float

Raises

AssertionError

`bayeso.trees.trees_common.predict_by_trees(X: ndarray, list_trees: list) → Tuple[ndarray, ndarray]`

It predicts a posterior distribution over X , given `list_trees`, using *multiprocessing*.

Parameters

- **X** (*numpy.ndarray*) – inputs. Shape: (n, d).
- **list_trees** (*list*) – a list of decision trees.

Returns

posterior mean and standard deviation estimates. Shape: ((n, 1), (n, 1)).

Return type

(numpy.ndarray, numpy.ndarray)

Raises

AssertionError

`bayeso.trees.trees_common.split(node: dict, depth_max: int, size_min_leaf: int, num_features: int, split_random_location: bool, cur_depth: int) → None`

It splits a root node to construct a tree.

Parameters

- **node** (*dict*.) – a root node.
- **depth_max** (*int*.) – maximum depth of tree.
- **size_min_leaf** (*int*.) – minimum size of leaf.
- **num_features** (*int*.) – the number of split features.
- **split_random_location** (*bool*.) – flag for setting a split location randomly or not.
- **cur_depth** (*int*.) – depth of the current node.

Returns

None.

Return type

NoneType

Raises

AssertionError

`bayeso.trees.trees_common.subsample(X: ndarray, Y: ndarray, ratio_sampling: float, replace_samples: bool) → Tuple[ndarray, ndarray]`

It subsamples a bootstrap sample.

Parameters

- **X** (*numpy.ndarray*) – inputs. Shape: (n, d).
- **Y** (*numpy.ndarray*) – outputs. Shape: (n, 1).
- **ratio_sampling** (*float*) – ratio of sampling.
- **replace_samples** (*bool*.) – a flag for sampling with replacement or without replacement.

Returns

a tuple of bootstrap sample. Shape: ((m, d), (m, 1)).

Return type

(numpy.ndarray, numpy.ndarray)

Raises

AssertionError

`bayeso.trees.trees_common.unit_predict_by_trees(X: ndarray, list_trees: list) → Tuple[ndarray, ndarray]`

It predicts a posterior distribution over X , given *list_trees*.

Parameters

- **X** (*numpy.ndarray*) – inputs. Shape: (n, d).
- **list_trees** (*list*) – a list of decision trees.

Returns

posterior mean and standard deviation estimates. Shape: ((n, 1), (n, 1)).

Return type

(numpy.ndarray, numpy.ndarray)

Raises

AssertionError

12.2 bayeso.trees.trees_generic_trees

It defines generic trees.

`bayeso.trees.trees_generic_trees.get_generic_trees(X: ndarray, Y: ndarray, num_trees: int, depth_max: int, size_min_leaf: int, ratio_sampling: float, replace_samples: bool, num_features: int, split_random_location: bool) → list`

It returns a list of generic trees.

Parameters

- **X** (*np.ndarray*) – inputs. Shape: (N, d).
- **Y** (*str.*) – outputs. Shape: (N, 1).
- **num_trees** (*int.*) – the number of trees.
- **depth_max** (*int.*) – maximum depth of tree.
- **size_min_leaf** (*int.*) – minimum size of leaf.
- **ratio_sampling** (*float*) – ratio of dataset subsampling.
- **replace_samples** (*bool.*) – flag for replacement.
- **num_features** (*int.*) – the number of split features.
- **split_random_location** (*bool.*) – flag for random split location.

Returns

list of trees

Return type

list

Raises

AssertionError

12.3 bayeso.trees.trees_random_forest

It defines a random forest.

`bayeso.trees.trees_random_forest.get_random_forest`(*X*: ndarray, *Y*: ndarray, *num_trees*: int, *depth_max*: int, *size_min_leaf*: int, *num_features*: int) → list

It returns a random forest.

Parameters

- **X** (*np.ndarray*) – inputs. Shape: (N, d).
- **Y** (*str.*) – outputs. Shape: (N, 1).
- **num_trees** (*int.*) – the number of trees.
- **depth_max** (*int.*) – maximum depth of tree.
- **size_min_leaf** (*int.*) – minimum size of leaf.
- **num_features** (*int.*) – the number of split features.

Returns

list of trees

Return type

list

Raises

AssertionError

BAYESO.UTILS

These files are for implementing utilities for various features.

13.1 bayeso.utils.utils_bo

It is utilities for Bayesian optimization.

`bayeso.utils.utils_bo.check_hyps_convergence(list_hyps: List[dict], hyps: dict, str_cov: str, fix_noise: bool, ratio_threshold: float = 0.05) → bool`

It checks convergence of hyperparameters for Gaussian process regression.

Parameters

- **list_hyps** (*list*) – list of historical hyperparameters for Gaussian process regression.
- **hyps** (*dict.*) – dictionary of hyperparameters for acquisition function.
- **str_cov** (*str.*) – the name of covariance function.
- **fix_noise** (*bool.*) – flag for fixing a noise.
- **ratio_threshold** (*float, optional*) – ratio of threshold for checking convergence.

Returns

flag for checking convergence. If converged, it is True.

Return type

bool.

Raises

AssertionError

`bayeso.utils.utils_bo.check_optimizer_method_bo(str_optimizer_method_bo: str, dim: int, debug: bool) → str`

It checks the availability of optimization methods. It helps to run Bayesian optimization, even though additional optimization methods are not installed or there exist the conditions some of optimization methods cannot be run.

Parameters

- **str_optimizer_method_bo** (*str.*) – the name of optimization method for Bayesian optimization.
- **dim** (*int.*) – dimensionality of the problem we solve.
- **debug** (*bool.*) – flag for printing log messages.

Returns

available *str_optimizer_method_bo*.

Return type

str.

Raises

AssertionError

`bayeso.utils.utils_bo.check_points_in_bounds(points: ndarray, bounds: ndarray) → ndarray`

It checks whether every instance of *points* is located in *bounds*.

Parameters

- **points** (*numpy.ndarray*) – points to check. Shape: (n, d).
- **bounds** (*numpy.ndarray*) – upper and lower bounds. Shape: (d, 2).

Returns

points in *bounds*. Shape: (n, d).

Return type

numpy.ndarray

Raises

AssertionError

`bayeso.utils.utils_bo.choose_fun_acquisition(str_acq: str, noise: float | None = None) → Callable`

It chooses and returns an acquisition function.

Parameters

- **str_acq** (*str.*) – the name of acquisition function.
- **hyps** (*dict.*) – dictionary of hyperparameters for acquisition function.

Returns

acquisition function.

Return type

callable

Raises

AssertionError

`bayeso.utils.utils_bo.get_best_acquisition_by_evaluation(initials: ndarray, fun_objective: Callable) → ndarray`

It returns the best acquisition with respect to values of *fun_objective*. Here, the best acquisition is a minimizer of *fun_objective*.

Parameters

- **initials** (*numpy.ndarray*) – inputs. Shape: (n, d).
- **fun_objective** (*callable*) – an objective function.

Returns

the best example of *initials*. Shape: (1, d).

Return type

numpy.ndarray

Raises

AssertionError

`bayeso.utils.utils_bo.get_best_acquisition_by_history(X: ndarray, Y: ndarray) → Tuple[ndarray, float]`

It returns the best acquisition that has shown minimum result, and its minimum result.

Parameters

- **X** (*numpy.ndarray*) – historical queries. Shape: (n, d).
- **Y** (*numpy.ndarray*) – the observations of X. Shape: (n, 1).

Returns

a tuple of the best query and its result.

Return type

(*numpy.ndarray*, float)

Raises

AssertionError

`bayeso.utils.utils_bo.get_next_best_acquisition(points: ndarray, acquisitions: ndarray, points_evaluated: ndarray) → ndarray`

It returns the next best acquired sample.

Parameters

- **points** (*numpy.ndarray*) – inputs for acquisition function. Shape: (n, d).
- **acquisitions** (*numpy.ndarray*) – acquisition function values over *points*. Shape: (n,).
- **points_evaluated** (*numpy.ndarray*) – the samples evaluated so far. Shape: (m, d).

Returns

next best acquired point. Shape: (d,).

Return type

numpy.ndarray

Raises

AssertionError

`bayeso.utils.utils_bo.normalize_min_max(Y: ndarray) → ndarray`

It normalizes *Y* by min-max normalization.

Parameters

Y (*numpy.ndarray*) – responses. Shape: (n, 1).

Returns

normalized responses. Shape: (n, 1).

Return type

numpy.ndarray

Raises

AssertionError

13.2 bayeso.utils.utils_common

It is utilities for common features.

`bayeso.utils.utils_common.get_grids(ranges: ndarray, num_grids: int) → ndarray`

It returns grids of given *ranges*, where each of dimension has *num_grids* partitions.

Parameters

- **ranges** (*numpy.ndarray*) – ranges. Shape: (d, 2).
- **num_grids** (*int.*) – the number of partitions per dimension.

Returns

grids of given *ranges*. Shape: (*num_grids*^d, d).

Return type

numpy.ndarray

Raises

AssertionError

`bayeso.utils.utils_common.get_minimum(Y_all: ndarray, num_init: int) → Tuple[ndarray, ndarray, ndarray]`

It returns accumulated minima at each iteration, their arithmetic means over rounds, and their standard deviations over rounds, which is widely used in Bayesian optimization community.

Parameters

- **Y_all** (*numpy.ndarray*) – historical function values. Shape: (r, t) where r is the number of Bayesian optimization rounds and t is the number of iterations including initial points for each round. For example, if we run 50 iterations with 5 initial examples and repeat this procedure 3 times, r would be 3 and t would be 55 (= 50 + 5).
- **num_init** (*int.*) – the number of initial points.

Returns

tuple of accumulated minima, their arithmetic means over rounds, and their standard deviations over rounds. Shape: ((r, t - *num_init* + 1), (t - *num_init* + 1,), (t - *num_init* + 1,)).

Return type

(*numpy.ndarray*, *numpy.ndarray*, *numpy.ndarray*)

Raises

AssertionError

`bayeso.utils.utils_common.get_time(time_all: ndarray, num_init: int, include_init: bool) → ndarray`

It returns the means of accumulated execution times over rounds.

Parameters

- **time_all** (*numpy.ndarray*) – execution times for all Bayesian optimization rounds. Shape: (r, t) where r is the number of Bayesian optimization rounds and t is the number of iterations (including initial points if *include_init* is True, or excluding them if *include_init* is False) for each round.
- **num_init** (*int.*) – the number of initial points. If *include_init* is False, it is ignored even if it is provided.
- **include_init** (*bool.*) – flag for describing whether execution times to observe initial examples have been included or not.

Returns

arithmetic means of accumulated execution times over rounds. Shape: (t - num_init,) if *include_init* is True. (t,), otherwise.

Return type

numpy.ndarray

Raises

AssertionError

bayeso.utils.utils_common.**validate_types**(func: Callable) → Callable

It is a decorator for validating the number of types, which are declared for typing.

Parameters

func (callable) – an original function.

Returns

a callable decorator.

Return type

callable

Raises

AssertionError

13.3 bayeso.utils.utils_covariance

It is utilities for covariance functions.

bayeso.utils.utils_covariance.**_get_list_first**() → List[str]

It provides list of strings. The strings in that list require two hyperparameters, *signal* and *lengthscales*. We simply call it as *list_first*.

Returns

list of strings, which satisfy some requirements we mentioned above.

Return type

list

bayeso.utils.utils_covariance.**check_str_cov**(str_fun: str, str_cov: str, shape_X1: tuple, shape_X2: tuple = None) → None

It is for validating the shape of X1 (and optionally the shape of X2).

Parameters

- **str_fun** (str.) – the name of function.
- **str_cov** (str.) – the name of covariance function.
- **shape_X1** (tuple) – the shape of X1.
- **shape_X2** (NoneType or tuple, optional) – None, or the shape of X2.

Returns

None, if it is valid. Raise an error, otherwise.

Return type

NoneType

Raises

AssertionError, ValueError

`bayeso.utils.utils_covariance.convert_hyps(str_cov: str, hyps: dict, use_gp: bool = True, fix_noise: bool = False) → ndarray`

It converts hyperparameters dictionary, *hyps* to numpy array.

Parameters

- **str_cov** (*str.*) – the name of covariance function.
- **hyps** (*dict.*) – dictionary of hyperparameters for covariance function.
- **use_gp** (*bool., optional*) – flag for Gaussian process or Student-\$t\$ process.
- **fix_noise** (*bool., optional*) – flag for fixing a noise.

Returns

converted array of the hyperparameters given by *hyps*.

Return type

numpy.ndarray

Raises

AssertionError

`bayeso.utils.utils_covariance.get_hyps(str_cov: str, dim: int, use_gp: bool = True, use_ard: bool = True) → dict`

It returns a dictionary of default hyperparameters for covariance function, where *str_cov* and *dim* are given. If *use_ard* is True, the length scales would be *dim*-dimensional vector.

Parameters

- **str_cov** (*str.*) – the name of covariance function.
- **dim** (*int.*) – dimensionality of the problem we are solving.
- **use_gp** (*bool., optional*) – flag for Gaussian process or Student-\$t\$ process.
- **use_ard** (*bool., optional*) – flag for automatic relevance determination.

Returns

dictionary of default hyperparameters for covariance function.

Return type

dict.

Raises

AssertionError

`bayeso.utils.utils_covariance.get_range_hyps(str_cov: str, dim: int, use_gp: bool = True, use_ard: bool = True, fix_noise: bool = False) → List[list]`

It returns default optimization ranges of hyperparameters for Gaussian process regression.

Parameters

- **str_cov** (*str.*) – the name of covariance function.
- **dim** (*int.*) – dimensionality of the problem we are solving.
- **use_gp** (*bool., optional*) – flag for Gaussian process or Student-\$t\$ process.
- **use_ard** (*bool., optional*) – flag for automatic relevance determination.
- **fix_noise** (*bool., optional*) – flag for fixing a noise.

Returns

list of default optimization ranges for hyperparameters.

Return type

list

Raises

AssertionError

`bayeso.utils.utils_covariance.restore_hyps(str_cov: str, hyps: ndarray, use_gp: bool = True, use_ard: bool = True, fix_noise: bool = False, noise: float = 0.01) → dict`

It restores hyperparameters array, *hyps* to dictionary.

Parameters

- **str_cov** (*str.*) – the name of covariance function.
- **hyps** (*numpy.ndarray*) – array of hyperparameters for covariance function.
- **use_gp** (*bool.*, *optional*) – flag for Gaussian process or Student- t process.
- **use_ard** (*bool.*, *optional*) – flag for using automatic relevance determination.
- **fix_noise** (*bool.*, *optional*) – flag for fixing a noise.
- **noise** (*float*, *optional*) – fixed noise value.

Returns

restored dictionary of the hyperparameters given by *hyps*.

Return type

dict.

Raises

AssertionError

`bayeso.utils.utils_covariance.validate_hyps_arr(hyps: ndarray, str_cov: str, dim: int, use_gp: bool = True) → Tuple[ndarray, bool]`

It validates hyperparameters array, *hyps*.

Parameters

- **hyps** (*numpy.ndarray*) – array of hyperparameters for covariance function.
- **str_cov** (*str.*) – the name of covariance function.
- **dim** (*int.*) – dimensionality of the problem we are solving.
- **use_gp** (*bool.*, *optional*) – flag for Gaussian process or Student- t process.

Returns

a tuple of valid hyperparameters and validity flag.

Return type

(*numpy.ndarray*, *bool.*)

Raises

AssertionError

`bayeso.utils.utils_covariance.validate_hyps_dict(hyps: dict, str_cov: str, dim: int, use_gp: bool = True) → Tuple[dict, bool]`

It validates hyperparameters dictionary, *hyps*.

Parameters

- **hyps** (*dict.*) – dictionary of hyperparameters for covariance function.

- **str_cov** (*str.*) – the name of covariance function.
- **dim** (*int.*) – dimensionality of the problem we are solving.
- **use_gp** (*bool.*, *optional*) – flag for Gaussian process or Student- t process.

Returns

a tuple of valid hyperparameters and validity flag.

Return type

(dict., bool.)

Raises

AssertionError

13.4 bayeso.utils.utils_gp

It is utilities for Gaussian process regression and Student- t process regression.

`bayeso.utils.utils_gp.get_prior_mu(prior_mu: Callable | None, X: ndarray) → ndarray`

It computes the prior mean function values over inputs X.

Parameters

- **prior_mu** (*function or NoneType*) – prior mean function or None.
- **X** (*numpy.ndarray*) – inputs for prior mean function. Shape: (n, d) or (n, m, d).

Returns

zero array, or array of prior mean function values. Shape: (n, 1).

Return type

numpy.ndarray

Raises

AssertionError

`bayeso.utils.utils_gp.validate_common_args(X_train: ndarray, Y_train: ndarray, str_cov: str, prior_mu: Callable | None, debug: bool, X_test: ndarray | None = None) → None`

It validates the common arguments for various functions.

Parameters

- **X_train** (*numpy.ndarray*) – inputs. Shape: (n, d) or (n, m, d).
- **Y_train** (*numpy.ndarray*) – outputs. Shape: (n, 1).
- **str_cov** (*str.*) – the name of covariance function.
- **prior_mu** (*NoneType, or function*) – None, or prior mean function.
- **debug** (*bool.*) – flag for printing log messages.
- **X_test** (*numpy.ndarray, or NoneType, optional*) – inputs or None. Shape: (l, d) or (l, m, d).

Returns

None.

Return type

NoneType

Raises

AssertionError

13.5 bayeso.utils.utils_logger

It is utilities for loggers.

`bayeso.utils.utils_logger.get_logger(str_name: str) → Logger`

It returns a logger to record the messages generated in our package.

Parameters

str_name (*str.*) – a logger name.

Returns

a logger.

Return type

`logging.Logger`

Raises

AssertionError

`bayeso.utils.utils_logger.get_str_array(arr: ndarray) → str`

It converts an array into string. It can take one-dimensional, two-dimensional, and three-dimensional arrays.

Parameters

arr (*numpy.ndarray*) – an array to be converted.

Returns

a string.

Return type

`str.`

Raises

AssertionError

`bayeso.utils.utils_logger.get_str_array_1d(arr: ndarray) → str`

It converts a one-dimensional array into string.

Parameters

arr (*numpy.ndarray*) – an array to be converted.

Returns

a string.

Return type

`str.`

Raises

AssertionError

`bayeso.utils.utils_logger.get_str_array_2d(arr: ndarray) → str`

It converts a two-dimensional array into string.

Parameters

arr (*numpy.ndarray*) – an array to be converted.

Returns

a string.

Return type

str.

Raises

AssertionError

`bayeso.utils.utils_logger.get_str_array_3d(arr: ndarray) → str`

It converts a three-dimensional array into string.

Parameters

arr (*numpy.ndarray*) – an array to be converted.

Returns

a string.

Return type

str.

Raises

AssertionError

`bayeso.utils.utils_logger.get_str_hyps(hyps: dict) → str`

It converts a dictionary of hyperparameters into string.

Parameters

hyps (*dict.*) – a hyperparameter dictionary to be converted.

Returns

a string.

Return type

str.

Raises

AssertionError

13.6 bayeso.utils.utils_plotting

It is utilities for plotting figures.

`bayeso.utils.utils_plotting._save_figure(path_save: str, str_postfix: str, str_prefix: str = "") → None`

It saves a figure.

Parameters

- **path_save** (*str.*) – path for saving a figure.
- **str_postfix** (*str.*) – the name of postfix.
- **str_prefix** (*str., optional*) – the name of prefix.

Returns

None.

Return type

NoneType

`bayeso.utils.utils_plotting._set_ax_config(ax: matplotlib.axes._subplots.AxesSubplot, str_x_axis: str, str_y_axis: str, size_labels: int = 32, size_ticks: int = 22, xlim_min: float | None = None, xlim_max: float | None = None, draw_box: bool = True, draw_zero_axis: bool = False, draw_grid: bool = True) → None`

It sets an axis configuration.

Parameters

- **ax** (*matplotlib.axes._subplots.AxesSubplot*) – inputs for acquisition function.
Shape: (n, d).
- **str_x_axis** (*str.*) – the name of x axis.
- **str_y_axis** (*str.*) – the name of y axis.
- **size_labels** (*int., optional*) – label size.
- **size_ticks** (*int., optional*) – tick size.
- **xlim_min** (*NoneType or float, optional*) – None, or minimum for x limit.
- **xlim_max** (*NoneType or float, optional*) – None, or maximum for x limit.
- **draw_box** (*bool., optional*) – flag for drawing a box.
- **draw_zero_axis** (*bool., optional*) – flag for drawing a zero axis.
- **draw_grid** (*bool., optional*) – flag for drawing grids.

Returns

None.

Return type

NoneType

`bayeso.utils.utils_plotting._set_font_config(use_tex: bool) → None`

It sets a font configuration.

Parameters

- **use_tex** (*bool.*) – flag for using latex.

Returns

None.

Return type

NoneType

`bayeso.utils.utils_plotting._show_figure(pause_figure: bool, time_pause: int | float) → None`

It shows a figure.

Parameters

- **pause_figure** (*bool.*) – flag for pausing before closing a figure.
- **time_pause** (*int. or float*) – pausing time.

Returns

None.

Return type

NoneType

`bayeso.utils.utils_plotting.plot_bo_step(X_train: ndarray, Y_train: ndarray, X_test: ndarray, Y_test: ndarray, mean_test: ndarray, std_test: ndarray, path_save: str | None = None, str_postfix: str | None = None, str_x_axis: str = 'x', str_y_axis: str = 'y', num_init: int | None = None, use_tex: bool = False, draw_zero_axis: bool = False, pause_figure: bool = True, time_pause: int | float = 2.0, range_shade: float = 1.96) → None`

It is for plotting Bayesian optimization results step by step.

Parameters

- **X_train** (*numpy.ndarray*) – training inputs. Shape: (n, 1).
- **Y_train** (*numpy.ndarray*) – training outputs. Shape: (n, 1).
- **X_test** (*numpy.ndarray*) – test inputs. Shape: (m, 1).
- **Y_test** (*numpy.ndarray*) – true test outputs. Shape: (m, 1).
- **mean_test** (*numpy.ndarray*) – posterior predictive mean function values over *X_test*. Shape: (m, 1).
- **std_test** (*numpy.ndarray*) – posterior predictive standard deviation function values over *X_test*. Shape: (m, 1).
- **path_save** (*NoneType* or *str.*, *optional*) – None, or path for saving a figure.
- **str_postfix** (*NoneType* or *str.*, *optional*) – None, or the name of postfix.
- **str_x_axis** (*str.*, *optional*) – the name of x axis.
- **str_y_axis** (*str.*, *optional*) – the name of y axis.
- **num_init** (*NoneType* or *int.*, *optional*) – None, or the number of initial examples.
- **use_tex** (*bool.*, *optional*) – flag for using latex.
- **draw_zero_axis** (*bool.*, *optional*) – flag for drawing a zero axis.
- **pause_figure** (*bool.*, *optional*) – flag for pausing before closing a figure.
- **time_pause** (*int.* or *float*, *optional*) – pausing time.
- **range_shade** (*float*, *optional*) – shade range for standard deviation.

Returns

None.

Return type

NoneType

Raises

AssertionError

```
bayeso.utils.utils_plotting.plot_bo_step_with_acq(X_train: ndarray, Y_train: ndarray, X_test:
ndarray, Y_test: ndarray, mean_test: ndarray,
std_test: ndarray, acq_test: ndarray, path_save: str
| None = None, str_postfix: str | None = None,
str_x_axis: str = 'x', str_y_axis: str = 'y',
str_acq_axis: str = 'acq.', num_init: int | None =
None, use_tex: bool = False, draw_zero_axis: bool
= False, pause_figure: bool = True, time_pause:
int | float = 2.0, range_shade: float = 1.96) →
None
```

It is for plotting Bayesian optimization results step by step.

Parameters

- **X_train** (*numpy.ndarray*) – training inputs. Shape: (n, 1).
- **Y_train** (*numpy.ndarray*) – training outputs. Shape: (n, 1).

- **X_test** (*numpy.ndarray*) – test inputs. Shape: (m, 1).
- **Y_test** (*numpy.ndarray*) – true test outputs. Shape: (m, 1).
- **mean_test** (*numpy.ndarray*) – posterior predictive mean function values over *X_test*. Shape: (m, 1).
- **std_test** (*numpy.ndarray*) – posterior predictive standard deviation function values over *X_test*. Shape: (m, 1).
- **acq_test** (*numpy.ndarray*) – acquisition function values over *X_test*. Shape: (m, 1).
- **path_save** (*NoneType* or *str.*, *optional*) – None, or path for saving a figure.
- **str_postfix** (*NoneType* or *str.*, *optional*) – None, or the name of postfix.
- **str_x_axis** (*str.*, *optional*) – the name of x axis.
- **str_y_axis** (*str.*, *optional*) – the name of y axis.
- **str_acq_axis** (*str.*, *optional*) – the name of acquisition function axis.
- **num_init** (*NoneType* or *int.*, *optional*) – None, or the number of initial examples.
- **use_tex** (*bool.*, *optional*) – flag for using latex.
- **draw_zero_axis** (*bool.*, *optional*) – flag for drawing a zero axis.
- **pause_figure** (*bool.*, *optional*) – flag for pausing before closing a figure.
- **time_pause** (*int.* or *float*, *optional*) – pausing time.
- **range_shade** (*float*, *optional*) – shade range for standard deviation.

Returns

None.

Return type

NoneType

Raises

AssertionError

bayeso.utils.utils_plotting.plot_gp_via_distribution(*X_train: ndarray, Y_train: ndarray, X_test: ndarray, mean_test: ndarray, std_test: ndarray, Y_test: ndarray | None = None, path_save: str | None = None, str_postfix: str | None = None, str_x_axis: str = 'x', str_y_axis: str = 'y', use_tex: bool = False, draw_zero_axis: bool = False, pause_figure: bool = True, time_pause: int | float = 2.0, range_shade: float = 1.96, colors: ndarray = array(['red', 'green', 'blue', 'orange', 'olive', 'purple', 'darkred', 'limegreen', 'deepskyblue', 'lightsalmon', 'aquamarine', 'navy', 'rosybrown', 'darkkhaki', 'darkslategray'], dtype='<U13') → None*

It is for plotting Gaussian process regression.

Parameters

- **X_train** (*numpy.ndarray*) – training inputs. Shape: (n, 1).
- **Y_train** (*numpy.ndarray*) – training outputs. Shape: (n, 1).
- **X_test** (*numpy.ndarray*) – test inputs. Shape: (m, 1).

- **mean_test** (*numpy.ndarray*) – posterior predictive mean function values over *X_test*. Shape: (m, 1).
- **std_test** (*numpy.ndarray*) – posterior predictive standard deviation function values over *X_test*. Shape: (m, 1).
- **Y_test** (*NoneType* or *numpy.ndarray*, *optional*) – None, or true test outputs. Shape: (m, 1).
- **path_save** (*NoneType* or *str.*, *optional*) – None, or path for saving a figure.
- **str_postfix** (*NoneType* or *str.*, *optional*) – None, or the name of postfix.
- **str_x_axis** (*str.*, *optional*) – the name of x axis.
- **str_y_axis** (*str.*, *optional*) – the name of y axis.
- **use_tex** (*bool.*, *optional*) – flag for using latex.
- **draw_zero_axis** (*bool.*, *optional*) – flag for drawing a zero axis.
- **pause_figure** (*bool.*, *optional*) – flag for pausing before closing a figure.
- **time_pause** (*int.* or *float*, *optional*) – pausing time.
- **range_shade** (*float*, *optional*) – shade range for standard deviation.
- **colors** (*np.ndarray*, *optional*) – array of colors.

Returns

None.

Return type

NoneType

Raises

AssertionError

```
bayeso.utils.utils_plotting.plot_gp_via_sample(X: ndarray, Ys: ndarray, path_save: str | None = None,
                                              str_postfix: str | None = None, str_x_axis: str = 'x',
                                              str_y_axis: str = 'y', use_tex: bool = False,
                                              draw_zero_axis: bool = False, pause_figure: bool =
                                              True, time_pause: int | float = 2.0, colors: ndarray =
                                              array(['red', 'green', 'blue', 'orange', 'olive', 'purple',
                                              'darkred', 'limegreen', 'deepskyblue', 'lightsalmon',
                                              'aquamarine', 'navy', 'rosybrown', 'darkkhaki',
                                              'darkslategray'], dtype='<U13')) → None
```

It is for plotting sampled functions from multivariate distributions.

Parameters

- **X** (*numpy.ndarray*) – training inputs. Shape: (n, 1).
- **Ys** (*numpy.ndarray*) – training outputs. Shape: (m, n).
- **path_save** (*NoneType* or *str.*, *optional*) – None, or path for saving a figure.
- **str_postfix** (*NoneType* or *str.*, *optional*) – None, or the name of postfix.
- **str_x_axis** (*str.*, *optional*) – the name of x axis.
- **str_y_axis** (*str.*, *optional*) – the name of y axis.
- **use_tex** (*bool.*, *optional*) – flag for using latex.
- **draw_zero_axis** (*bool.*, *optional*) – flag for drawing a zero axis.

- **pause_figure** (*bool.*, *optional*) – flag for pausing before closing a figure.
- **time_pause** (*int.* or *float*, *optional*) – pausing time.
- **colors** (*np.ndarray*, *optional*) – array of colors.

Returns

None.

Return type

NoneType

Raises

AssertionError

`bayeso.utils.utils_plotting.plot_minimum_vs_iter(minima: ndarray, list_str_label: List[str], num_init: int, draw_std: bool, include_marker: bool = True, include_legend: bool = False, use_tex: bool = False, path_save: str | None = None, str_postfix: str | None = None, str_x_axis: str = 'Iteration', str_y_axis: str = 'Minimum function value', pause_figure: bool = True, time_pause: int | float = 2.0, range_shade: float = 1.96, markers: ndarray = array(['.', 'x', '*', '+', '^', 'v', '<', '>', 'd', ',', '8', 'h', 'l', '2', '3'], dtype='<U1'), colors: ndarray = array(['red', 'green', 'blue', 'orange', 'olive', 'purple', 'darkred', 'limegreen', 'deepskyblue', 'lightsalmon', 'aquamarine', 'navy', 'rosybrown', 'darkkhaki', 'darkslategray'], dtype='<U13')) → None`

It is for plotting optimization results of Bayesian optimization, in terms of iterations.

Parameters

- **minima** (*numpy.ndarray*) – function values over acquired examples. Shape: (b, r, n) where b is the number of experiments, r is the number of rounds, and n is the number of iterations per round.
- **list_str_label** (*list*) – list of label strings. Shape: (b,).
- **num_init** (*int.*) – the number of initial examples < n.
- **draw_std** (*bool.*) – flag for drawing standard deviations.
- **include_marker** (*bool.*, *optional*) – flag for drawing markers.
- **include_legend** (*bool.*, *optional*) – flag for drawing a legend.
- **use_tex** (*bool.*, *optional*) – flag for using latex.
- **path_save** (*NoneType* or *str.*, *optional*) – None, or path for saving a figure.
- **str_postfix** (*NoneType* or *str.*, *optional*) – None, or the name of postfix.
- **str_x_axis** (*str.*, *optional*) – the name of x axis.
- **str_y_axis** (*str.*, *optional*) – the name of y axis.
- **pause_figure** (*bool.*, *optional*) – flag for pausing before closing a figure.
- **time_pause** (*int.* or *float*, *optional*) – pausing time.
- **range_shade** (*float*, *optional*) – shade range for standard deviation.
- **markers** (*np.ndarray*, *optional*) – array of markers.

- **colors** (*np.ndarray*, *optional*) – array of colors.

Returns

None.

Return type

NoneType

Raises

AssertionError

`bayeso.utils.utils_plotting.plot_minimum_vs_time(times: ndarray, minima: ndarray, list_str_label: List[str], num_init: int, draw_std: bool, include_marker: bool = True, include_legend: bool = False, use_tex: bool = False, path_save: str | None = None, str_postfix: str | None = None, str_x_axis: str = 'Time (sec.)', str_y_axis: str = 'Minimum function value', pause_figure: bool = True, time_pause: int | float = 2.0, range_shade: float = 1.96, markers: ndarray = array(['.', 'x', '*', '+', '^', 'v', '<', '>', 'd', ',', '8', 'h', 'l', '2', '3'], dtype='<U1'), colors: ndarray = array(['red', 'green', 'blue', 'orange', 'olive', 'purple', 'darkred', 'limegreen', 'deepskyblue', 'lightsalmon', 'aquamarine', 'navy', 'rosybrown', 'darkkhaki', 'darkslategray'], dtype='<U13')) → None`

It is for plotting optimization results of Bayesian optimization, in terms of execution time.

Parameters

- **times** (*numpy.ndarray*) – execution times. Shape: (b, r, n), or (b, r, num_init + n) where b is the number of experiments, r is the number of rounds, and n is the number of iterations per round.
- **minima** (*numpy.ndarray*) – function values over acquired examples. Shape: (b, r, num_init + n) where b is the number of experiments, r is the number of rounds, and n is the number of iterations per round.
- **list_str_label** (*list*) – list of label strings. Shape: (b,).
- **num_init** (*int.*) – the number of initial examples.
- **draw_std** (*bool.*) – flag for drawing standard deviations.
- **include_marker** (*bool., optional*) – flag for drawing markers.
- **include_legend** (*bool., optional*) – flag for drawing a legend.
- **use_tex** (*bool., optional*) – flag for using latex.
- **path_save** (*NoneType or str., optional*) – None, or path for saving a figure.
- **str_postfix** (*NoneType or str., optional*) – None, or the name of postfix.
- **str_x_axis** (*str., optional*) – the name of x axis.
- **str_y_axis** (*str., optional*) – the name of y axis.
- **pause_figure** (*bool., optional*) – flag for pausing before closing a figure.
- **time_pause** (*int. or float, optional*) – pausing time.
- **range_shade** (*float, optional*) – shade range for standard deviation.

- **markers** (*np.ndarray*, *optional*) – array of markers.
- **colors** (*np.ndarray*, *optional*) – array of colors.

Returns

None.

Return type

NoneType

Raises

AssertionError

BAYESO.WRAPPERS

These files are for implementing various wrappers.

14.1 bayeso.wrappers.wrappers_bo_class

It defines a wrapper class for Bayesian optimization.

```
class bayeso.wrappers.wrappers_bo_class.BayesianOptimization(range_X: ndarray, fun_target: Callable, num_iter: int, str_surrogate: str = 'gp', str_cov: str = 'matern52', str_acq: str = 'ei', normalize_Y: bool = True, use_ard: bool = True, prior_mu: Callable | None = None, str_initial_method_bo: str = 'sobol', str_sampling_method_ao: str = 'sobol', str_optimizer_method_gp: str = 'BFGS', str_optimizer_method_tp: str = 'SLSQP', str_optimizer_method_bo: str = 'L-BFGS-B', str_mlm_method: str = 'regular', str_modelselection_method: str = 'ml', num_samples_ao: int = 128, str_exp: str | None = None, debug: bool = False)
```

Bases: object

It is a wrapper class for Bayesian optimization. A function for optimizing *fun_target* runs a single round of Bayesian optimization with an iteration budget *num_iter*.

Parameters

- **range_X** (*numpy.ndarray*) – a search space. Shape: (d, 2).
- **fun_target** (*callable*) – a target function.
- **num_iter** (*int.*) – an iteration budget for Bayesian optimization.
- **str_surrogate** (*str.*, *optional*) – the name of surrogate model.
- **str_cov** (*str.*, *optional*) – the name of covariance function.
- **str_acq** (*str.*, *optional*) – the name of acquisition function.

- **normalize_Y** (*bool.*, *optional*) – a flag for normalizing outputs.
- **use_ard** (*bool.*, *optional*) – a flag for automatic relevance determination.
- **prior_mu** (*NoneType*, or *callable*, *optional*) – None, or a prior mean function.
- **str_initial_method_bo** (*str.*, *optional*) – the name of initialization method for sampling initial examples in Bayesian optimization.
- **str_sampling_method_ao** (*str.*, *optional*) – the name of sampling method for acquisition function optimization.
- **str_optimizer_method_gp** (*str.*, *optional*) – the name of optimization method for Gaussian process regression.
- **str_optimizer_method_bo** (*str.*, *optional*) – the name of optimization method for Bayesian optimization.
- **str_mlm_method** (*str.*, *optional*) – the name of marginal likelihood maximization method for Gaussian process regression.
- **str_modelselection_method** (*str.*, *optional*) – the name of model selection method for Gaussian process regression.
- **num_samples_ao** (*int.*, *optional*) – the number of samples for acquisition function optimization. If a local search method (e.g., L-BFGS-B) is selected for acquisition function optimization, it is employed.
- **str_exp** (*str.*, *optional*) – the name of experiment.
- **debug** (*bool.*, *optional*) – a flag for printing log messages.

_get_model_bo_gp()

It returns an object of *bayeso.bo.bo_w_gp.BO_w_GP*.

Returns

an object of Bayesian optimization.

Return type

bayeso.bo.bo_w_gp.BOWGP

_get_model_bo_tp()

It returns an object of *bayeso.bo.bo_w_tp.BO_w_TP*.

Returns

an object of Bayesian optimization.

Return type

bayeso.bo.bo_w_tp.BOWTP

_get_model_bo_trees()

It returns an object of *bayeso.bo.bo_w_trees.BO_w_Trees*.

Returns

an object of Bayesian optimization.

Return type

bayeso.bo.bo_w_trees.BOWTrees

_get_next_best_sample(*next_sample: ndarray*, *X: ndarray*, *next_samples: ndarray*, *acq_vals: ndarray*)
→ ndarray

It returns the next best sample in terms of acquisition function values.

Parameters

- **next_sample** (*np.ndarray*) – the next sample acquired.
- **X** (*np.ndarray*) – the samples evaluated so far.
- **next_samples** (*np.ndarray*) – the candidates of the next sample.
- **acq_vals** (*np.ndarray*) – the values of acquisition function over *next_samples*.

Returns

the next best sample. Shape: (d,).

Return type

numpy.ndarray

Raises

AssertionError

optimize(*num_init: int, seed: int | None = None*) → Tuple[ndarray, ndarray, ndarray, ndarray, ndarray]

It returns the optimization results and times consumed, given the number of initial samples *num_init* and a random seed *seed*.

Parameters

- **num_init** (*int.*) – the number of initial samples.
- **seed** (*NoneType* or *int.*, *optional*) – None, or a random seed.

Returns

a tuple of acquired samples, their function values, overall times consumed per iteration, time consumed in modeling Gaussian process regression, and time consumed in acquisition function optimization. Shape: ((*num_init* + *num_iter*, d), (*num_init* + *num_iter*, 1), (*num_init* + *num_iter*,), (*num_iter*,), (*num_iter*,)), or ((*num_init* + *num_iter*, m, d), (*num_init* + *num_iter*, m, 1), (*num_init* + *num_iter*,), (*num_iter*,), (*num_iter*,)), where d is a dimensionality of the problem we are solving and m is a cardinality of sets.

Return type

(numpy.ndarray, numpy.ndarray, numpy.ndarray, numpy.ndarray, numpy.ndarray)

Raises

AssertionError

optimize_single_iteration(*X: ndarray, Y: ndarray*) → Tuple[ndarray, dict]

It returns the optimization result and time consumed of single iteration, given *X* and *Y*.

Parameters

- **X** (*numpy.ndarray*) – inputs. Shape: (n, d) or (n, m, d).
- **Y** (*numpy.ndarray*) – outputs. Shape: (n, 1).

Returns

a tuple of the next sample and information dictionary.

Return type

(numpy.ndarray, dict.)

Raises

AssertionError, NotImplementedError

optimize_with_all_initial_information(*X: ndarray, Y: ndarray*) → Tuple[ndarray, ndarray, ndarray, ndarray, ndarray]

It returns the optimization results and times consumed, given initial inputs *X* and their corresponding outputs *Y*.

Parameters

- **X** (*numpy.ndarray*) – initial inputs. Shape: (n, d) or (n, m, d).
- **Y** (*numpy.ndarray*) – initial outputs. Shape: (n, 1).

Returns

a tuple of acquired samples, their function values, overall times consumed per iteration, time consumed in modeling Gaussian process regression, and time consumed in acquisition function optimization. Shape: ((n + *num_iter*, d), (n + *num_iter*, 1), (*num_iter*,), (*num_iter*,), (*num_iter*,)), or ((n + *num_iter*, m, d), (n + *num_iter*, m, 1), (*num_iter*,), (*num_iter*,), (*num_iter*,)).

Return type

(*numpy.ndarray*, *numpy.ndarray*, *numpy.ndarray*, *numpy.ndarray*, *numpy.ndarray*)

Raises

AssertionError

optimize_with_initial_inputs(*X: ndarray*) → Tuple[*ndarray*, *ndarray*, *ndarray*, *ndarray*, *ndarray*]

It returns the optimization results and times consumed, given initial inputs *X*.

Parameters

X (*numpy.ndarray*) – initial inputs. Shape: (n, d) or (n, m, d).

Returns

a tuple of acquired samples, their function values, overall times consumed per iteration, time consumed in modeling Gaussian process regression, and time consumed in acquisition function optimization. Shape: ((n + *num_iter*, d), (n + *num_iter*, 1), (n + *num_iter*,), (*num_iter*,), (*num_iter*,)), or ((n + *num_iter*, m, d), (n + *num_iter*, m, 1), (n + *num_iter*,), (*num_iter*,), (*num_iter*,)).

Return type

(*numpy.ndarray*, *numpy.ndarray*, *numpy.ndarray*, *numpy.ndarray*, *numpy.ndarray*)

Raises

AssertionError

print_info(*num_init*, *seed*)

It returns the optimization results and times consumed, given initial inputs *X*.

Parameters

- **num_init** (*int.*) – the number of initial points.
- **seed** (*int.*) – a random seed.

Returns

None

Return type

NoneType

14.2 bayeso.wrappers.wrappers_bo_function

It defines wrappers for Bayesian optimization.

```
bayeso.wrappers.wrappers_bo_function.run_single_round(model_bo: BOwGP, fun_target: Callable,
                                                    num_init: int, num_iter: int,
                                                    str_initial_method_bo: str = 'sobol',
                                                    str_sampling_method_ao: str = 'sobol',
                                                    num_samples_ao: int = 128,
                                                    str_mlm_method: str = 'regular', seed: int |
                                                    None = None) → Tuple[ndarray, ndarray,
                                                    ndarray, ndarray, ndarray]
```

It optimizes *fun_target* for *num_iter* iterations with given *model_bo* and *num_init* initial examples. Initial examples are sampled by *get_initials* method in *model_bo*. It returns the optimization results and execution times.

Parameters

- **model_bo** (*bayeso.bo.BO*) – Bayesian optimization model.
- **fun_target** (*callable*) – a target function.
- **num_init** (*int.*) – the number of initial examples for Bayesian optimization.
- **num_iter** (*int.*) – the number of iterations for Bayesian optimization.
- **str_initial_method_bo** (*str., optional*) – the name of initialization method for sampling initial examples in Bayesian optimization.
- **str_sampling_method_ao** (*str., optional*) – the name of initialization method for acquisition function optimization.
- **num_samples_ao** (*int., optional*) – the number of samples for acquisition function optimization. If L-BFGS-B is used as an acquisition function optimization method, it is employed.
- **str_mlm_method** (*str., optional*) – the name of marginal likelihood maximization method for Gaussian process regression.
- **seed** (*NoneType or int., optional*) – None, or random seed.

Returns

tuple of acquired examples, their function values, overall execution times per iteration, execution time consumed in Gaussian process regression, and execution time consumed in acquisition function optimization. Shape: $((num_init + num_iter, d), (num_init + num_iter, 1), (num_init + num_iter,), (num_iter,), (num_iter,)),$ or $((num_init + num_iter, m, d), (num_init + num_iter, m, 1), (num_init + num_iter,), (num_iter,), (num_iter,)),$ where *d* is a dimensionality of the problem we are solving and *m* is a cardinality of sets.

Return type

(numpy.ndarray, numpy.ndarray, numpy.ndarray, numpy.ndarray, numpy.ndarray)

Raises

AssertionError

```

bayeso.wrappers.wrappers_bo_function.run_single_round_with_all_initial_information(model_bo:
BOwGP,
fun_target:
Callable,
X_train:
ndarray,
Y_train:
ndarray,
num_iter:
int,
str_sampling_method_ao:
str =
'sobol',
num_samples_ao:
int =
128,
str_mlm_method:
str =
'regular') →
Tuple[ndarray,
ndarray,
ndarray,
ndarray]

```

It optimizes *fun_target* for *num_iter* iterations with given *model_bo*. It returns the optimization results and execution times.

Parameters

- **model_bo** (*bayeso.bo.BO*) – Bayesian optimization model.
- **fun_target** (*callable*) – a target function.
- **X_train** (*numpy.ndarray*) – initial inputs. Shape: (n, d) or (n, m, d).
- **Y_train** (*numpy.ndarray*) – initial outputs. Shape: (n, 1).
- **num_iter** (*int.*) – the number of iterations for Bayesian optimization.
- **str_sampling_method_ao** (*str., optional*) – the name of initialization method for acquisition function optimization.
- **num_samples_ao** (*int., optional*) – the number of samples for acquisition function optimization. If L-BFGS-B is used as an acquisition function optimization method, it is employed.
- **str_mlm_method** (*str., optional*) – the name of marginal likelihood maximization method for Gaussian process regression.

Returns

tuple of acquired examples, their function values, overall execution times per iteration, execution time consumed in Gaussian process regression, and execution time consumed in acquisition function optimization. Shape: ((n + num_iter, d), (n + num_iter, 1), (num_iter,), (num_iter,), (num_iter,)), or ((n + num_iter, m, d), (n + num_iter, m, 1), (num_iter,), (num_iter,), (num_iter,)).

Return type

(numpy.ndarray, numpy.ndarray, numpy.ndarray, numpy.ndarray, numpy.ndarray)

Raises

AssertionError

`bayeso.wrappers.wrappers_bo_function.run_single_round_with_initial_inputs(model_bo: BOwGP, fun_target: Callable, X_train: ndarray, num_iter: int, str_sampling_method_ao: str = 'sobol', num_samples_ao: int = 128, str_mlm_method: str = 'regular') → Tuple[ndarray, ndarray, ndarray, ndarray, ndarray]`

It optimizes *fun_target* for *num_iter* iterations with given *model_bo* and initial inputs *X_train*. It returns the optimization results and execution times.

Parameters

- **model_bo** (*bayeso.bo.BO*) – Bayesian optimization model.
- **fun_target** (*callable*) – a target function.
- **X_train** (*numpy.ndarray*) – initial inputs. Shape: (n, d) or (n, m, d).
- **num_iter** (*int.*) – the number of iterations for Bayesian optimization.
- **str_sampling_method_ao** (*str., optional*) – the name of initialization method for acquisition function optimization.
- **num_samples_ao** (*int., optional*) – the number of samples for acquisition function optimization. If L-BFGS-B is used as an acquisition function optimization method, it is employed.
- **str_mlm_method** (*str., optional*) – the name of marginal likelihood maximization method for Gaussian process regression.

Returns

tuple of acquired examples, their function values, overall execution times per iteration, execution time consumed in Gaussian process regression, and execution time consumed in acquisition function optimization. Shape: ((n + *num_iter*, d), (n + *num_iter*, 1), (n + *num_iter*,), (*num_iter*,), (*num_iter*,)), or ((n + *num_iter*, m, d), (n + *num_iter*, m, 1), (n + *num_iter*,), (*num_iter*,), (*num_iter*,)).

Return type

(numpy.ndarray, numpy.ndarray, numpy.ndarray, numpy.ndarray, numpy.ndarray)

Raises

AssertionError

PYTHON MODULE INDEX

b

- `bayeso`, 33
- `bayeso.acquisition`, 33
- `bayeso.bo`, 41
 - `base_bo`, 41
 - `bo_w_gp`, 44
 - `bo_w_tp`, 46
 - `bo_w_trees`, 48
- `bayeso.constants`, 35
- `bayeso.covariance`, 35
- `bayeso.gp`, 51
 - `gp`, 51
 - `gp_kernel`, 54
 - `gp_likelihood`, 53
- `bayeso.tp`, 57
 - `tp`, 57
 - `tp_kernel`, 60
 - `tp_likelihood`, 59
- `bayeso.trees`, 61
 - `trees_common`, 61
 - `trees_generic_trees`, 65
 - `trees_random_forest`, 66
- `bayeso.utils`, 67
 - `utils_bo`, 67
 - `utils_common`, 70
 - `utils_covariance`, 71
 - `utils_gp`, 74
 - `utils_logger`, 75
 - `utils_plotting`, 76
- `bayeso.wrappers`, 85
 - `wrappers_bo_class`, 85
 - `wrappers_bo_function`, 89

Symbols

[_abc_impl \(bayeso.bo.base_bo.BaseBO attribute\), 41](#)
[_abc_impl \(bayeso.bo.bo_w_gp.BOWGP attribute\), 44](#)
[_abc_impl \(bayeso.bo.bo_w_tp.BOWTP attribute\), 47](#)
[_abc_impl \(bayeso.bo.bo_w_trees.BOWTrees attribute\), 49](#)
[_get_bounds\(\) \(bayeso.bo.base_bo.BaseBO method\), 41](#)
[_get_list_first\(\) \(in module bayeso.utils.utils_covariance\), 71](#)
[_get_model_bo_gp\(\) \(bayeso.wrappers.wrappers_bo_class.BayesianOptimization method\), 86](#)
[_get_model_bo_tp\(\) \(bayeso.wrappers.wrappers_bo_class.BayesianOptimization method\), 86](#)
[_get_model_bo_trees\(\) \(bayeso.wrappers.wrappers_bo_class.BayesianOptimization method\), 86](#)
[_get_next_best_sample\(\) \(bayeso.wrappers.wrappers_bo_class.BayesianOptimization method\), 86](#)
[_get_random_state\(\) \(bayeso.bo.base_bo.BaseBO method\), 41](#)
[_get_samples_gaussian\(\) \(bayeso.bo.base_bo.BaseBO method\), 42](#)
[_get_samples_grid\(\) \(bayeso.bo.base_bo.BaseBO method\), 42](#)
[_get_samples_halton\(\) \(bayeso.bo.base_bo.BaseBO method\), 42](#)
[_get_samples_sobol\(\) \(bayeso.bo.base_bo.BaseBO method\), 42](#)
[_get_samples_uniform\(\) \(bayeso.bo.base_bo.BaseBO method\), 43](#)
[_mse\(\) \(in module bayeso.trees.trees_common\), 61](#)
[_optimize\(\) \(bayeso.bo.bo_w_gp.BOWGP method\), 44](#)
[_optimize\(\) \(bayeso.bo.bo_w_tp.BOWTP method\), 47](#)
[_predict_by_tree\(\) \(in module bayeso.trees.trees_common\), 61](#)
[_predict_by_trees\(\) \(in module bayeso.trees.trees_common\), 61](#)
[_save_figure\(\) \(in module bayeso.utils.utils_plotting\), 76](#)
[_set_ax_config\(\) \(in module bayeso.utils.utils_plotting\), 76](#)
[_set_font_config\(\) \(in module bayeso.utils.utils_plotting\), 77](#)
[_show_figure\(\) \(in module bayeso.utils.utils_plotting\), 77](#)
[_split\(\) \(in module bayeso.trees.trees_common\), 62](#)
[_split_deterministic\(\) \(in module bayeso.trees.trees_common\), 62](#)
[_split_left_right\(\) \(in module bayeso.trees.trees_common\), 62](#)
[split_random\(\) \(in module bayeso.trees.trees_common\), 62](#)

A

[aei\(\) \(in module bayeso.acquisition\), 33](#)

B

[BaseBO \(class in bayeso.bo.base_bo\), 41](#)
[BayesianOptimization \(class in bayeso.wrappers.wrappers_bo_class\), 85](#)
[bayeso module, 33](#)
[bayeso.acquisition module, 33](#)
[bayeso.bo module, 41](#)
[bayeso.bo.base_bo module, 41](#)
[bayeso.bo.bo_w_gp module, 44](#)
[bayeso.bo.bo_w_tp module, 46](#)
[bayeso.bo.bo_w_trees module, 48](#)
[bayeso.constants module, 35](#)
[bayeso.covariance module, 35](#)
[bayeso.gp module, 51](#)
[bayeso.gp.gp module, 51](#)

bayeso.gp.gp_kernel
 module, 54
 bayeso.gp.gp_likelihood
 module, 53
 bayeso.tp
 module, 57
 bayeso.tp.tp
 module, 57
 bayeso.tp.tp_kernel
 module, 60
 bayeso.tp.tp_likelihood
 module, 59
 bayeso.trees
 module, 61
 bayeso.trees.trees_common
 module, 61
 bayeso.trees.trees_generic_trees
 module, 65
 bayeso.trees.trees_random_forest
 module, 66
 bayeso.utils
 module, 67
 bayeso.utils.utils_bo
 module, 67
 bayeso.utils.utils_common
 module, 70
 bayeso.utils.utils_covariance
 module, 71
 bayeso.utils.utils_gp
 module, 74
 bayeso.utils.utils_logger
 module, 75
 bayeso.utils.utils_plotting
 module, 76
 bayeso.wrappers
 module, 85
 bayeso.wrappers.wrappers_bo_class
 module, 85
 bayeso.wrappers.wrappers_bo_function
 module, 89
 BOwGP (class in bayeso.bo.bo_w_gp), 44
 BOwTP (class in bayeso.bo.bo_w_tp), 46
 BOwTrees (class in bayeso.bo.bo_w_trees), 48

C

check_hyps_convergence() (in module
 bayeso.utils.utils_bo), 67
 check_optimizer_method_bo() (in module
 bayeso.utils.utils_bo), 67
 check_points_in_bounds() (in module
 bayeso.utils.utils_bo), 68
 check_str_cov() (in module
 bayeso.utils.utils_covariance), 71

choose_fun_acquisition() (in module
 bayeso.utils.utils_bo), 68
 choose_fun_cov() (in module bayeso.covariance), 35
 choose_fun_grad_cov() (in module
 bayeso.covariance), 35
 compute_acquisitions()
 (bayeso.bo.base_bo.BaseBO method), 43
 compute_acquisitions()
 (bayeso.bo.bo_w_gp.BOWGP method), 45
 compute_acquisitions()
 (bayeso.bo.bo_w_tp.BOWTP method), 47
 compute_acquisitions()
 (bayeso.bo.bo_w_trees.BOWTrees method),
 49
 compute_posteriors() (bayeso.bo.base_bo.BaseBO
 method), 43
 compute_posteriors() (bayeso.bo.bo_w_gp.BOWGP
 method), 45
 compute_posteriors() (bayeso.bo.bo_w_tp.BOWTP
 method), 47
 compute_posteriors()
 (bayeso.bo.bo_w_trees.BOWTrees method),
 49
 compute_sigma() (in module
 bayeso.trees.trees_common), 62
 convert_hyps() (in module
 bayeso.utils.utils_covariance), 71
 cov_main() (in module bayeso.covariance), 36
 cov_matern32() (in module bayeso.covariance), 36
 cov_matern52() (in module bayeso.covariance), 36
 cov_se() (in module bayeso.covariance), 37
 cov_set() (in module bayeso.covariance), 37

E

ei() (in module bayeso.acquisition), 33

G

get_best_acquisition_by_evaluation() (in mod-
 ule bayeso.utils.utils_bo), 68
 get_best_acquisition_by_history() (in module
 bayeso.utils.utils_bo), 68
 get_generic_trees() (in module
 bayeso.trees.trees_generic_trees), 65
 get_grids() (in module bayeso.utils.utils_common), 70
 get_hyps() (in module bayeso.utils.utils_covariance),
 72
 get_initials() (bayeso.bo.base_bo.BaseBO method),
 43
 get_inputs_from_leaf() (in module
 bayeso.trees.trees_common), 63
 get_kernel_cholesky() (in module
 bayeso.covariance), 38
 get_kernel_inverse() (in module
 bayeso.covariance), 38

[get_logger\(\)](#) (in module [bayeso.utils.utils_logger](#)), 75
[get_minimum\(\)](#) (in module [bayeso.utils.utils_common](#)), 70
[get_next_best_acquisition\(\)](#) (in module [bayeso.utils.utils_bo](#)), 69
[get_optimized_kernel\(\)](#) (in module [bayeso.gp.gp_kernel](#)), 54
[get_optimized_kernel\(\)](#) (in module [bayeso.tp.tp_kernel](#)), 60
[get_outputs_from_leaf\(\)](#) (in module [bayeso.trees.trees_common](#)), 63
[get_prior_mu\(\)](#) (in module [bayeso.utils.utils_gp](#)), 74
[get_random_forest\(\)](#) (in module [bayeso.trees.trees_random_forest](#)), 66
[get_range_hyps\(\)](#) (in module [bayeso.utils.utils_covariance](#)), 72
[get_samples\(\)](#) ([bayeso.bo.base_bo.BaseBO](#) method), 43
[get_str_array\(\)](#) (in module [bayeso.utils.utils_logger](#)), 75
[get_str_array_1d\(\)](#) (in module [bayeso.utils.utils_logger](#)), 75
[get_str_array_2d\(\)](#) (in module [bayeso.utils.utils_logger](#)), 75
[get_str_array_3d\(\)](#) (in module [bayeso.utils.utils_logger](#)), 76
[get_str_hyps\(\)](#) (in module [bayeso.utils.utils_logger](#)), 76
[get_time\(\)](#) (in module [bayeso.utils.utils_common](#)), 70
[get_trees\(\)](#) ([bayeso.bo.bo_w_trees.BOWTrees](#) method), 49
[grad_cov_main\(\)](#) (in module [bayeso.covariance](#)), 38
[grad_cov_matern32\(\)](#) (in module [bayeso.covariance](#)), 39
[grad_cov_matern52\(\)](#) (in module [bayeso.covariance](#)), 39
[grad_cov_se\(\)](#) (in module [bayeso.covariance](#)), 40

M

module

[bayeso](#), 33
[bayeso.acquisition](#), 33
[bayeso.bo](#), 41
[bayeso.bo.base_bo](#), 41
[bayeso.bo.bo_w_gp](#), 44
[bayeso.bo.bo_w_tp](#), 46
[bayeso.bo.bo_w_trees](#), 48
[bayeso.constants](#), 35
[bayeso.covariance](#), 35
[bayeso.gp](#), 51
[bayeso.gp.gp](#), 51
[bayeso.gp.gp_kernel](#), 54
[bayeso.gp.gp_likelihood](#), 53
[bayeso.tp](#), 57

[bayeso.tp](#), 57
[bayeso.tp.tp_kernel](#), 60
[bayeso.tp.tp_likelihood](#), 59
[bayeso.trees](#), 61
[bayeso.trees.trees_common](#), 61
[bayeso.trees.trees_generic_trees](#), 65
[bayeso.trees.trees_random_forest](#), 66
[bayeso.utils](#), 67
[bayeso.utils.utils_bo](#), 67
[bayeso.utils.utils_common](#), 70
[bayeso.utils.utils_covariance](#), 71
[bayeso.utils.utils_gp](#), 74
[bayeso.utils.utils_logger](#), 75
[bayeso.utils.utils_plotting](#), 76
[bayeso.wrappers](#), 85
[bayeso.wrappers.wrappers_bo_class](#), 85
[bayeso.wrappers.wrappers_bo_function](#), 89
[mse\(\)](#) (in module [bayeso.trees.trees_common](#)), 63

N

[neg_log_ml\(\)](#) (in module [bayeso.gp.gp_likelihood](#)), 53
[neg_log_ml\(\)](#) (in module [bayeso.tp.tp_likelihood](#)), 59
[neg_log_pseudo_l_loocv\(\)](#) (in module [bayeso.gp.gp_likelihood](#)), 54
[normalize_min_max\(\)](#) (in module [bayeso.utils.utils_bo](#)), 69

O

[optimize\(\)](#) ([bayeso.bo.base_bo.BaseBO](#) method), 44
[optimize\(\)](#) ([bayeso.bo.bo_w_gp.BOWGP](#) method), 46
[optimize\(\)](#) ([bayeso.bo.bo_w_tp.BOWTP](#) method), 48
[optimize\(\)](#) ([bayeso.bo.bo_w_trees.BOWTrees](#) method), 50
[optimize\(\)](#) ([bayeso.wrappers.wrappers_bo_class.BayesianOptimization](#) method), 87
[optimize_single_iteration\(\)](#) ([bayeso.wrappers.wrappers_bo_class.BayesianOptimization](#) method), 87
[optimize_with_all_initial_information\(\)](#) ([bayeso.wrappers.wrappers_bo_class.BayesianOptimization](#) method), 87
[optimize_with_initial_inputs\(\)](#) ([bayeso.wrappers.wrappers_bo_class.BayesianOptimization](#) method), 88

P

[pi\(\)](#) (in module [bayeso.acquisition](#)), 34
[plot_bo_step\(\)](#) (in module [bayeso.utils.utils_plotting](#)), 77
[plot_bo_step_with_acq\(\)](#) (in module [bayeso.utils.utils_plotting](#)), 78
[plot_gp_via_distribution\(\)](#) (in module [bayeso.utils.utils_plotting](#)), 79

`plot_gp_via_sample()` (in module `bayeso.utils.utils_plotting`), 80
`plot_minimum_vs_iter()` (in module `bayeso.utils.utils_plotting`), 81
`plot_minimum_vs_time()` (in module `bayeso.utils.utils_plotting`), 82
`predict_by_trees()` (in module `bayeso.trees.trees_common`), 64
`predict_with_cov()` (in module `bayeso.gp.gp`), 51
`predict_with_cov()` (in module `bayeso.tp.tp`), 57
`predict_with_hyps()` (in module `bayeso.gp.gp`), 51
`predict_with_hyps()` (in module `bayeso.tp.tp`), 58
`predict_with_optimized_hyps()` (in module `bayeso.gp.gp`), 52
`predict_with_optimized_hyps()` (in module `bayeso.tp.tp`), 58
`print_info()` (`bayeso.wrappers.wrappers_bo_class.BayesianOptimization` method), 88
`pure_exploit()` (in module `bayeso.acquisition`), 34
`pure_explore()` (in module `bayeso.acquisition`), 34

R

`restore_hyps()` (in module `bayeso.utils.utils_covariance`), 73
`run_single_round()` (in module `bayeso.wrappers.wrappers_bo_function`), 89
`run_single_round_with_all_initial_information()` (in module `bayeso.wrappers.wrappers_bo_function`), 89
`run_single_round_with_initial_inputs()` (in module `bayeso.wrappers.wrappers_bo_function`), 91

S

`sample_functions()` (in module `bayeso.gp.gp`), 53
`sample_functions()` (in module `bayeso.tp.tp`), 59
`split()` (in module `bayeso.trees.trees_common`), 64
`subsample()` (in module `bayeso.trees.trees_common`), 64

U

`ucb()` (in module `bayeso.acquisition`), 35
`unit_predict_by_trees()` (in module `bayeso.trees.trees_common`), 65

V

`validate_common_args()` (in module `bayeso.utils.utils_gp`), 74
`validate_hyps_arr()` (in module `bayeso.utils.utils_covariance`), 73
`validate_hyps_dict()` (in module `bayeso.utils.utils_covariance`), 73